

UAL REPORT 2012-2013

:)()]

EXECUTIVE BOARD

The following served as the voluntary members of the Executive Board and as directors of the English Basketball Association within the meaning of the Companies Act:

ELECTED (5):

Terry Donovan Grace Jacca Jeff Jones Trevor Lowes Alison Muir

STAFF (at 31 May 2013)

COACH DEVELOPMENT MANAGER: Brian Aldred

CLUB DEVELOPMENT MANAGER: Matt Baird

PERFORMANCE MANAGER: Martin Bland

NATIONAL LEAGUES OFFICER - EVENTS: Graham Blankley

OFFICE MANAGER: Chris Brown

COMPETITIONS MANAGER: Nicky Brown

PARTICIPATION PROGRAMME MANAGER: Todd Cauthorn

NATIONAL LEAGUES OFFICER - RESULTS: lan Cawthorne

CLUBMARK ADMINISTRATOR: Craig Costello

SCHOOLS/COLLEGES AND AASE MANAGER: Charlie Ford

TECHNICAL AWARD COURSE ADMINISTRATOR: Becky France

MEMBERSHIP / FACILITIES OFFICER: Peter Griffiths

FINANCE MANAGER: Tracie Hunt

PERFORMANCE COORDINATOR: Laura Hunter

REGIONAL CHAIRS

EAST: Andy Milbourne

EAST MIDLANDS: Martin Ford

LONDON: Keith D'wan

NORTH EAST: Howard Leighton

NORTH WEST: Colette Allerston

SOUTH: Tim Brown

SOUTH EAST: Nicky Shaw

SOUTH WEST: Paul Christensen

WEST MIDLANDS: Simon Fisher

Alan Mo

YORKSHIRE & HUMBERSIDE: Andy Harrison-Beaumont

APPOINTED (4):

Rick Boomgaardt Jan Hagen (Chair) Ameesh Manek Andrew Ryan

CHIEF EXECUTIVE: Keith Mair

WEB DEVELOPER: Mike Payne

SCHOOL COMPETITIONS OFFICER: Gail Richards

NATIONAL DEVELOPMENT MANAGER: Sam Spare

NATIONAL LEAGUES OFFICER - PUBLICITY: Todd Stuart

NATIONAL LEAGUES OFFICER: Simon Turton

OFFICIATING DEVELOPMENT OFFICER: Simon Unsworth

OFFICE ADMINISTRATOR: Emma Wagstaff

REGIONAL DEVELOPMENT MANAGERS

LONDON: Steve Alexander

NORTH: Nick Dawson

SOUTH: Bev Guymon

MIDLANDS & EAST: Mandy Payne

HONORARY OFFICERS

PRESIDENT EMERITUS: Kenneth Charles MBE

LIFE VICE PRESIDENTS:

T A E Barnet R P Ray M D Welch W H Ambler H Keats J Lloyd M Wordsworth D Smith

CONVENORS

COMPETITIONS: Trevor Lowes

COUNCIL: Paul Christensen

OFFICIATING: Alan Richardson

GCA-Haringey Angels v Manchester Mystics 2013 U16 Girls Playoff Final, EIS-Sheffield

02



CHAIR'S REPORT

In my first year as Chair I have learnt that there are more aspects to the game than I originally realised. Like many people I had visibility over a small part of the game through coaching two groups of youngsters in the village where I live.

together, providing a structure that gives easy access to playing our wonderful game, starting at any age or at any level, whether the aspiration is for elite or recreational basketball.



After football and cricket, basketball is the third largest team sport in terms of participation and we should be proud of that and make sure that everyone knows this.

At times I felt that England Basketball should do more for me, which is what got me talking to people in the organisation, resulting in me becoming England Basketball's first Independent Chairman.

Over the past months I have discovered an enormous amount about the work done by England Basketball, the restrictions that come with targeted funding, the challenges of having national teams that sit outside the England Basketball framework and the short term targets that are imposed on us versus the long term objectives that would benefit the game more. The list is endless.

There is one recurring theme we need to start addressing sooner rather than later. Basketball is one of the biggest team sports in England and we need to start acting like that.

After football and cricket, basketball is the third largest team sport in terms of participation and we should be proud of that and make sure that everyone knows this. We need to stop people outside the sport talking about basketball "being quite small in England", or "being a young sport", or "being a sleeping giant".

Basketball is one of only a few sports that is currently growing and I am determined to push England Basketball to taking the lead in bringing all stakeholders in our sport Of course there are areas where we can and will improve, but now I have a far better understanding of all the fantastic work that is being done by people throughout the game, including club volunteers, coaches, players, sponsors and the people within England Basketball.

Throughout this report you will find a lot more detail about what England Basketball has been involved in and what has been achieved. I will only pick up on one point and that is to say a massive thank you to Keith Mair who joined the organisation over a decade ago when England Basketball was in a very dark place. Keith has done a fantastic job turning England Basketball into a financially stable organisation, giving us a robust platform to launch the next phase in our strategy and putting basketball firmly among the big sports in England.

I look forward to meeting many more of you over the coming year.

<mark>Jan Hagen</mark> Chair



YEAR ENDING 31 MAY 2013

The past year represents the fourth and final year of our four year (2009-13) plan and my tenth and final full year as your Chief Executive. Consequently it gives me considerable pleasure to report on a year in which we have continued to achieve success and/or growth, particularly in the following areas:

- Developing 3-on-3 basketball
- Participation affiliated / informal
- International performance and talent pathways
- Governance restructuring the Board
- Club development
- School / college basketball
- · Financial stability return on investment

3-on-3 Basketball

Half-court basketball has long been popular as a less formal indoor/outdoor format of the game suitable for people of all ages and abilities. It provides a basis for our highly successful *IM Basketball* and *Ball Again* participation programmes, while in recent years FIBA Europe and FIBA have promoted and invested heavily in the 3-on-3 version of the game.

Unquestionably a highlight of the year was our ability to make full use of the generosity and support of FIBA Europe in order to stage a wonderful two-day 3-on-3 event at Sheffield's Meadowhall Shopping Centre. The photos and notes in this report elaborate on the story and we sincerely thank FIBA Europe and their 3-on-3 Manager Robert Rieblinger for bringing their equipment all the way to Sheffield. The FIBA 3x3 World Championships followed, each featuring 24 countries, with the England senior men's and women's teams finishing 11th and 14th and the U18 women's team making the quarter-finals before ending a highly creditable 7th place. FIBA will stage a 3x3 World Championship for U18 teams this year, for which the England U18 women's team has again qualified.

3-on-3 momentum has continued into the current year with four England Basketball FIBA 3x3 tournaments, three at universities in Worcester, Leeds and East London and one at the newly refurbished Ravenscourt Park courts in London. We sincerely thank the Outdoor Basketball Initiative for sponsoring the refurbishment as well as the tournament itself.

Unquestionably a highlight of the year was our ability to make full use of the generosity and support of FIBA Europe in order to stage a wonderful two-day 3-on-3 event at Sheffield's Meadowhall Shopping Centre.





Participation:

Our 2012 Annual Report described the challenges faced by national sports organisations in the quest to increase participation and outlined our ongoing efforts to deal with these. It is therefore extremely satisfying to report that, unlike many other sports, our numbers stabilised, recovered and grew as a result of our initiatives and as the economy moves out of recession. Sam Spare and his team, especially Todd Cauthorn, has proved to be highly effective and the implementation of the *IM Basketball* and *Ball Again* programmes has been a resounding success. We are well positioned to capitalise on Sport England's revised focus from 16+ to 14+ participation over the next four years and will enable England Basketball to continue to increase participation. The numbers speak for themselves:

The work and research carried out by

- a) Affiliated Participation has increased by 13.6% (from 43,653 to 49,588) over the past year, growth over the four year term amounts to 46.5% (from 33,856), and over the past decade the increase is close to 250%! An examination of the figures illustrates the positive effect of the new programmes; however in some parts of the country the loss of a County Basketball Development Officer saw a decline in affiliations. The introduction of Basketball Participation Coordinators, focussed on *IM Basketball* and *Ball Again* and working with an expanded range of providers, will address the situation.
- b) Affiliated Coaches and Officials have increased modestly in recent years while overall growth for the decade, combining accredited and affiliated coaches, referees and table officials, is well in excess of 600%. It is to the credit of development staff members Brian Aldred and Simon Unsworth that these numbers have continually grown.
- c) Active People Survey: The national sport participation surveys, commissioned by Sport England for people aged 16 and older, clearly illustrates that we have been effective in stabilising and growing participation over the past six and a half years.

ACTIVE PEOPLE SURVEY

Estimated Weekly 16+ Participation - Team Sports

-						
		AP1 (Oct 2006)	AP3 (Apr 2009)	AP5 (Apr 2011)	AP7 (Apr 2013)	% Change AP1 to AP7
1	Football	2,021,800	2,112,300	2,134,500	1,939,700	-4.1%
2	Cricket	195,200	205,900	196,500	189,400	-3.0%
3	Basketball	158,400	186,400	153,700	172,300	8.8%
4	Rugby Union	185,600	197,500	170,200	166,400	-10.3%
5	Netball	111,700	123,000	140,600	150,900	35.1%
6	Hockey	93,900	92,300	86,700	92,100	-1.9%
7	Rugby League	73,800	70,900	44,000	48,700	-33.9%
8	Volleyball	32,800	43,100	40,600	34,900	6.4%
9	Rounders	16,500	25,400	24,000	16,400	n/c

The initial and largest Active People Survey was for the year to 31 October 2006 and came before the disposable incomes of many families were detrimentally affected by the recessionary period from 2009 to 2012. Our own data demonstrated that this was a difficult time for many clubs and people from disadvantaged communities to maintain their participation in sport. The demand-supply equation for an indoor team sport suffers when costs and/or competitive demand increases. Both these factors have been in evidence in recent years and when combined with a period of pressure on personal and family incomes present a serious challenge to increasing participation in sport.

Basketball, netball and volleyball are the only team sports to have increased participation between October 2006 and April 2013. Other sports to show significant declines in participation in that period are gymnastics (-16.6%), squash (-14%), golf (-13.1%), swimming (-11.7%), rowing (-8.9%), tennis (-7.2%) and badminton (-3.4%).



The national sport participation surveys, commissioned by Sport England for people aged 16 and older, clearly illustrates that we have been effective in stabilising and growing participation over the past six and a half years.

The performance / talent pathway now in place is a world class structure to be proud of that will assuredly produce continuing success and constantly improved international results.

The independent directors bring with them objectivity and an overall vision of basketball in England that people with a vested or conflict of interest are often unable to do.

International Performance and Pathways:



London's Olympics were an undoubted highlight for basketball in England, with the on-court performances of the British teams a credit to those responsible since the formation of the British Basketball Federation in November 2005. The performance / talent pathway now in place is a world class structure to be proud of that will assuredly produce continuing success and everimproving international results.

The steady improvement in the results of England's age-group teams in European competition continued in 2012 with the U18 men's and women's teams emulating the history making double success of the U16 girls' and boys' teams in 2011 by winning promotion, for the first time ever, to the A Division. My sincere congratulations go to Head Coaches Steve Bucknall (U18 men) and Len Busch (U18 women), along with their players and staff members.

The achievement of these four teams, along with the British U20 teams (women in 2010 and recently, in July, the men) in reaching European A Division status is exceptional when reviewed in the context of past performances. As we went to print with this report, in late July, the U18 men's team had just created their own piece of history by becoming the first England team to retain A Division status, with wins over Spain, Italy, Ukraine and the Czech Republic, to finish in 9th place. The wins and the placing represent further progress,

Governance – Restructuring the Board:

Responding to the recommendations of a Board commissioned independent review, and the requirements of Sport England, the 2012 Annual General Meeting approved changes to the Memorandum and Articles of Association that brought England Basketball in line with modern principles for good governance.

Following the AGM an open recruitment process was followed to enable the appointment of an independent Chair and three other independent directors. As a result we acquired six new board members, two outstanding performances and an incredible result, again from Steve Bucknall and his team. The next big challenge for England U16 and U18 teams is to achieve a top five place in Europe and qualification for a World Championship at U17 or U19 level.

The England Basketball performance pathway currently starts at Regional (formerly Area) Performance Centres (20) for boys and girls, progresses through Regional Development Tournaments for U13, U15 and U17 girls' and boys', national club, school and college competitions, the Advanced Apprenticeship in Sporting Excellence (AASE) and national teams / squads for each year from U15 to U18, and culminates with British U20 and senior teams.

Success hasn't come quickly or easily. Much of the current structure was initiated when Radmila Turner began with us as our first Performance Manager in 2004. Since then Radmila's initiatives have been steadily developed, in recent years by current Performance Manager Martin Bland, British Performance Basketball staff members and directors, and, most important of all, the large number of volunteer coaches and managers. The AASE programme, introduced in 2009 and under Charlie Ford's watchful guidance, has also played its part; the current England U18 teams contain 17 AASE students while the British U20 teams contained 10 AASE graduates / students.

newly elected and four independent and appointed, with a "range and balance of skills, knowledge, equality and diversity to fulfil and discharge their responsibilities".

The changes to the composition of the Board have been refreshing in that the independent directors bring with them objectivity and an overall vision of basketball in England that people with a vested or conflict of interest are often unable to do. Details of the Board changes may be found on page 30 of this report.

Our Vision And Priorities

ENGLAND BASKETBALL'S VISION IS TO PROVIDE BASKETBALL FOR ALL

Our vision touches on each of our core activities as a governing body, which are summarised in the organisation's **mission** to:

- Encourage and enable people to participate in basketball regardless of their ability, age, gender, status, disability or ethnic background.
- Enhance the performance and quality of basketball throughout England.

ENGLAND BASKETBALL'S PRIORITIES ARE DIRECTLY RELATED TO THIS VISION:

1) TO CREATE AND MAINTAIN A CULTURE OF FREQUENT, CONSISTENT AND CONTINUED PARTICIPATION.

2) TO PROVIDE A CLEARLY DEFINED TALENT DEVELOPMENT PATHWAY FROM THE GRASSROOTS THROUGH TO WORLD-CLASS PERFORMANCE.

These priorities are to be accomplished by achieving the following measures of success:

- Increasing participation as measured by Sport England's Active People Survey.
- Increasing our activity in the education sector (secondary and tertiary) through IM Basketball.
- Improving transition from school to club through the creation of basketball satellite clubs in secondary schools together with an increase in the number, size and quality of Sport England – England Basketball Clubmark accredited clubs.
- Increasing the number of adults playing basketball consistently on an informal and formal basis through Ball Again.
- Increasing the number of specialist basketball facilities and continuing to work towards clubs and players obtaining affordable or free access to basketball facilities.
- Developing appropriate local delivery chains by commissioning relevant partners to deliver participation programmes.
- Offering an excellent customer experience through a workforce, both professional and voluntary, appropriate in number, location and quality.
- Developing and enhancing an environment that recognises, retains and rewards volunteers aligned to affiliated organisations.
- · Maintaining and improving the national competition structures for clubs and schools.

Club Development:

The last four years have seen continued growth in participation within affiliated clubs and we have exceeded the targets for the number of *Clubmark* accredited clubs (133) and the number of young people within these clubs (over 16,000). Under the leadership of Matt Baird the *Premier League 4 Sport* programme has engaged over 1,600 young people in new satellite clubs over the past eighteen months, a figure which almost doubles the target of 900.

Healthy clubs combined with good schoolclub links are vital for further growth and development. The implementation of the Satellite Club programme, driven by the positive experience obtained from the *Premier League 4 Sport* programme, puts England Basketball in a strong position for the four years from 2013 to 2017.

TOP 25 CLUBS

1	Reach & Teach Basketball	1695
2	Newcastle Eagles Team Northumbria Basketball Club	1553
3	Greater Manchester Community Basketball Club	1533
4	Leicester (Loughborough Students) Riders Basketball Club	1516
5	Solent Kestrels Basketball Club	1088
6	Plymouth Raiders Basketball Club	893
7	Durham Wildcats Basketball Club	726
8	Warrington Basketball Association	625
9	Reading Rockets Basketball Club	559
10	Newham All Star Sports Academy (NASSA)	516
11	Brighton Phoenix Basketball Club	484
12	Leeds Carnegie Basketball Club	468
13	Stockport Community Basketball Association	438
14	Cornwall Cougars Basketball Club	393
15	Oxford Hoops Basketball Club	320
-	City of Sheffield Basketball Club	320
17	Ipswich Basketball Club	303
18	London Sports Basketball	297
19	Sussex Basketball Development Club	284
20	Hertfordshire Warriors Basketball Club	283
21	Plymouth Marjon Basketball Club	277
22	Barrow Thorns Basketball Club	266
23	Bristol Storm Basketball Club	260
24	Derby Trailblazers Basketball Club	251
25	Northants Basketball Club	243

England Basketball Reserves Policy:

To achieve and maintain a level of reserves equivalent to one year's operating costs in order to be able to withstand any significant reduction in income

England Basketball

Investments Policy: All surplus cash to be invested in bank deposits throughout the year. This is a minimal risk investment and is not linked to stocks and shares.

School / College Basketball:

In 2009 we took over the management of the National Schools Competitions and year on year have added to the age-groups on offer. The competitions have grown dramatically to meet the high levels of demand for school basketball and now cover every age group from U13 through to U19 with a number of age groups offering two levels of competition (Premier or Conference). The number of schools participating continues to increase and at present we are ahead of last year's entries for the upcoming season.

Financial Stability – Return on Investment:

The accounts for the year to 31 May 2013 reflect an organisation in a strong and stable financial position. In addition the employment of effective cost controls and financial policies and procedures ensures that we effectively utilise our income. This effective use of public funding shows England Basketball to provide a return on investment that few, if any, sports can match. Return on investment comparisons can be made based on Active People Survey participation numbers and/or funding for facilities.

Our 2009-13 capital funding for facilities saw £1.6m invested in four projects, East London, Leeds, Worcester and Manchester. Thirteen basketball courts were built as a result, providing excellent value for the money,

especially as the investment attracted £38m in partnership funding and delivered more than 130,000 dedicated court hours for our club, participation and performance programmes.

Conclusion:

The contents of this Annual Report reflect a lengthy period of stability, growth and achievement for England Basketball. The credit for this can largely be attributed to an able, innovative and industrious staff team who have proved to be loyal and dedicated to the organisation and the Board. Working with the expanded Board, containing several new members possessing a wide array of skills and expertise, will ensure a positive long term future for basketball in England. A further plus for the organisation has been the acquisition of an Independent Chairman. Jan Hagen has demonstrated honest and open leadership, a willingness to learn and a level of common sense and integrity that has been most welcome, and that should serve England Basketball well

Keith Mair Chief Executive

e sports insurance uk Ltd





Sport Surfaces

working courtside at Sheffield 3-on-3

Sáden

Keith Mair (seated, black cap) and National Development Manager, Sam Spare (right, standing)

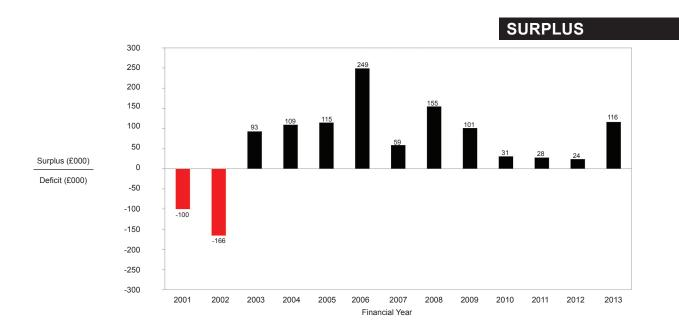
Financial Summary

SPORT

ENGLAND

	Y/E 31.5.04	Y/E 31.5.05	Y/E 31.5.06	Y/E 31.5.07	Y/E 31.5.08	Y/E 31.5.09	Y/E 31.5.10	Y/E 31.5.11	Y/E 31.5.12	Y/E 31.5.13
	(£000)	(£000)	(£000)	(£000)	(£000)	(£000)	(£000)	(£000)	(£000)	(£000)
Income	1043	1240	1794	1662	1508	1649	2179	2837	2817	3308
less Expenditure	934	1125	1545	1603	1353	1548	2148	2809	2793	3192
Surplus (Deficit)	109	115	249	59	155	101	31	28	24	116
Current Assets	339	907	988	1312	1514	1456	1441	1600	2169	2164
less Current Liabilities	221	597	553	835	881	786	717	835	1377	1246
Working Capital (Deficit)	118	310	435	477	633	670	724	765	792	918
Other Liabilities & Provisions	181	222	31	0	0	0	0	0	0	0
Net Current Assets (Deficit)	(63)	88	404	477	633	670	724	765	792	918
Non-current Assets	117	81	14	0	0	64	41	28	25	15
NET ASSETS / RESERVES	54	169	418	477	633	734	765	793	817	933
Staff Numbers	18	20	21	19	21	25	25	25	26	26

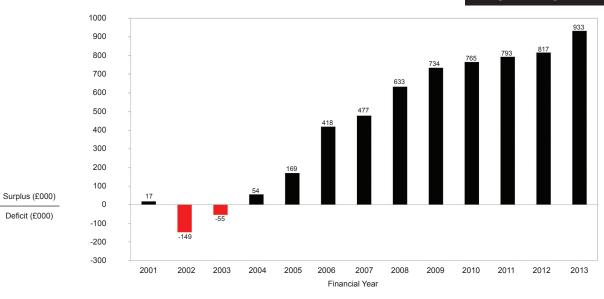
FINANCIAL CHARTS



NET CURRENT ASSETS -63 -100 -200 -222 -300 -400 -500 -600 -700 Financial Year

Surplus (£000)

Deficit (£000)



RESERVES

AFFILIATION

AFFILIATION

England Basketball provides its affiliated participants with exclusive benefits and services that are available to all the leagues, clubs, players, coaches, officials and volunteers that make up our membership.

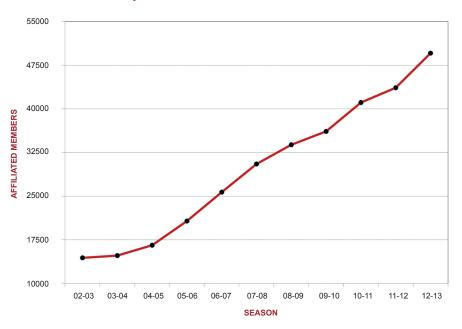
Benefits include comprehensive insurance cover for players and clubs, a 10% discount from the England Basketball Shop, discounted hotel rooms and exclusive member competitions.

Affiliates also receive England Basketball's online newsletter, Zone Press, keeping readers in touch with national and local basketball news, stories, events and offers.





Affiliated Participants (2002-03 up to 31 May 2013)



Affiliated Participants (inc. National League, British Universities & Colleges Sport [BUCS])

	Region	05-06	06-07	07-08	08-09	09-10	10-11	11-12	12-13
1)	London	2492	2534	4303	4895	4751	4940	6301	7215
2)	North West	1929	3718	4342	5040	5936	7068	7321	6011
3)	South	2092	2585	3092	2843	3346	4050	4545	4898
4)	East Midlands	2364	2478	2884	3355	4081	4631	4745	4738
5)	South West	1862	2254	2589	3083	3302	4037	4190	4345
6)	South East	1848	2565	2740	3273	3392	3541	3805	3968
7)	East	2044	2702	2994	3204	3251	3329	3333	3808
8)	North East	1580	2025	2463	2735	2938	3525	3158	3347
9)	Yorkshire	1720	1813	2137	2405	2511	2841	3705	3259
10)	West Midlands	1724	2100	2182	2578	2433	2902	2389	2282
	SUB-TOTAL	19665	24774	29726	33411	35941	40864	43492	43871
	Other	1099	920	807	445	187	255	161	5717
	TOTAL	20754	25694	30533	33856	36128	41119	43653	49588

Affiliated Participants (by region since 2004-05)

	Region	04-05	05-06	06-07	07-08	08-09	09-10	10-11	11-12	12-13
1)	London	891	1215	1115	2975	3390	3011	3006	4616	5001
2)	North West	420	1095	2546	3093	3587	4315	5315	5855	4348
3)	South	1261	1366	1731	2141	1823	2221	3062	3641	3859
4)	East Midlands	1326	1274	1251	1700	2081	2868	3302	3434	3682
5)	South West	867	1117	1482	1568	1977	2160	3026	3346	3463
6)	South East	1582	1284	1960	2101	2454	2517	2640	2879	3045
7)	North East	666	1128	1520	1899	2111	2339	2910	2590	2792
8)	East	1247	1261	1793	1998	2160	2160	2192	2228	2702
9)	Yorkshire	252	847	893	1146	1368	1477	1784	2327	2196
10)	West Midlands	1093	1029	1429	1506	1717	1507	1985	1462	1378
	SUB-TOTAL (1)	9605	11616	15720	20127	22668	24575	29222	32378	32466
	Other England	1010	2780	2908	3049	3156	3213	3560	3411	8764
	National Leagues	5974	6358	7066	7357	8032	8340	8337	7864	8358
	TOTAL	16589	20754	25694	30533	33856	36128	41119	43653	49588

England Basketball Affiliation Comparisons (up to 31st May 2013)

Region	04-05	05-06	06-07	07-08	08-09	09-10	10-11	11-12	12-13
NORTH EAST REGION									
Durham	301	188	236	358	301	399	916	758	738
orthumberland Tyne & Wear	246	734	1049	1310	1550	1730	1805	1728	1889
eesside	119	127	235	231	260	210	189	104	165
IORTH WEST REGION									
urness	0	79	48	135	259	209	451	222	204
Greater Manchester	289	679	2080	2115	1983	1635	2062	2875	1980
sle of Man	0	0	0	0	155	214	206	203	201
ancashire	0	143	183	257	297	276	444	621	523
lerseyside & NW Cheshire	131	273	215	145	291	1421	1623	1307	807
Jorth Cumbria	0	0	0	0	58	38	0	13	45
Stockport	0	0	150	441	548	522	529	484	496
Virral Basketball League	0	0	0	0	0	0	0	130	92
ORKSHIRE REGION									
/orkshire	252	847	893	737	1110	1200	1456	2074	2196
eeds & District	0	0	0	409	258	277	328	253	0
EAST MIDLANDS REGION Derbyshire	126	200	135	120	381	335	273	361	404
_eicestershire	471	490	516	616	658	801	999	1116	1924
incolnshire	135	102	113	85	106	256	451	353	312
Vorthamptonshire	266	287	273	319	410	717	726	853	676
lottinghamshire	328	195	214	560	526	759	853	751	366
VEST MIDLANDS REGION I Staffs & S Cheshire	28	58	41	69	75	79	161	94	23
Staffordshire League	6	34	29	22	0	0	24	28	23
Varwickshire	334	402	432	558	620	577	549	337	305
Vest Midlands	725	535	927	857	1022	851	1251	1003	1027
AST REGION				•	•		10		_
Bedfordshire	0	44	31	0	0	0	10	75	7
Cambridgeshire	290	240	236	322	345	343	313	344	286
Essex	443	440	521	517	393	456	299	448	679
lertfordshire	196	182	288	337	496	429	441	416	546
lorfolk Suffolk	156 162	179 176	273 348	242 580	316 610	303 629	417 712	469 476	550 634
	70		00	440	070	204	040	400	405
Essex Metropolitan League	72	41	96	146	278	301	216	168	135
	586	933	958	2493	2680	2359	2501	4051	4762
Aiddlesex League	233	241	157	336	432	351	289	397	104
OUTH EAST REGION		/				500	= 10	100	
čent .	558	554	714	517	558	508	543	468	477
East Kent	0	0	210	220	212	187	213	210	221
Surrey	402	219	618	709	937	1043	891	954	970
Sussex	622	511	628	655	747	779	993	1247	1377
OUTH REGION									
Buckinghamshire	0	0	0	0	0	0	392	307	373
Dxfordshire	212	315	479	405	576	661	620	511	615
Solent	457	394	455	683	572	812	1085	1758	1821
Vessex	592	657	777	1053	675	748	965	1065	1050
OUTH WEST REGION									
Cornwall	0	184	224	146	123	157	303	401	378
xeter & District	236	207	176	234	169	221	232	255	280
Gloucestershire	193	182	232	252	223	245	370	356	365
Somerset	0	0	276	276	334	371	492	442	471
Plymouth	2	79	91	223	555	677	1018	1174	1224
Vest	422	451	444	413	520	453	567	688	723
Viltshire	14	14	39	24	53	36	44	30	22
THER ENGLAND	1010	2780	2946	3049	3156	3213	3560	3411	8764
IATIONAL LEAGUES	5974	6358	7066	7357	8032	8340	8337	7864	8358
OTALS	16589	20754	25694	30533	33856	36128	41119	43653	49588

CLUB DEVELOPMENT

Eighteen months since its establishment, our partnership with the **Premier League 4 Sport** Programme continues to deliver increases in the number of young people taking up basketball.

CLUB DEVELOPMENT



England Basketball accredited clubs continue to play a pivotal role in growing and sustaining the sport locally.

This year has seen growth in both the number of accredited clubs and young people within those clubs. It has been positive to see so many clubs embracing our participation programmes *IM Basketball* and *Ball Again* to increase participation by offering activity to new groups of people.

The growth in participation amongst some of our larger clubs attests to the continued demand for the sport. Both Newcastle Eagles and Leicester Riders have recorded affiliated membership totals in excess of 1500, reflecting an ongoing commitment to develop basketball in the community. We have continued to support clubs to access funding to deliver local activity and projects. Basketball is now the second most successful sport in securing Sportivate funding and third for Sport England Small Grants funding, figures which evidence the significant need for funding at the participation end of the sport.

The development of high quality links with schools remains priority area for club development. Programmes such as *Premier League 4 Sport* have provided us with valuable insight as to how the number and effectiveness of school-club links can continue to improve.





Premier League 4 Sport - Satellite Club development

Eighteen months since its establishment, our partnership with the *Premier League 4 Sport* Programme, which involves creating partnerships between Premier League Football Clubs and our accredited hub clubs to develop a new satellite basketball club network, continues to deliver increases in the number of young people taking up basketball and making the transition from school to club.



PL4S - Facts and figures

- 10 football clubs working with Sport England England Basketball Clubmark accredited basketball clubs
- 36 new satellite clubs established (20 of which are new for this year)
- 1600 young people attended satellite clubs so far, with over 1200 new participants for this year. We have exceeded our yearly target by over 50%.
- Increase of 10% in girls basketball participation within satellite clubs
- 65% of young people retained in satellite clubs (attending 70% of club sessions throughout the year).
- · Increasing number of satellite club participants joining the hub basketball club

IM BASKETBALL AND BALL AGAIN

Over the past twelve months, England Basketball has utilised *IM Basketball* and *Ball Again* to provide more informal, weekly opportunities for those over the age of fifteen to play basketball. Integrated into the delivery of an increasing number of affiliated organisations, leisure operators and educational institutions, as well as being the key foci for our own development staff, we are pleased to be able to report that both programmes are flourishing.

IM Basketball

starts at 8,000.

England Basketball provided seed funding, to selected applicant organisations, to start and maintain *IM Basketball* throughout the academic year. Growing numbers of educational institutions (schools, colleges and universities) are reporting high levels of participation as a result. Created according to our understanding of the basketball market, *IM Basketball* is constantly reviewed and improved to ensure that it continues to attract young (14-25) participants within education. Estimated participation generated by the programme's first full year of delivery

Ball Again

Ball Again continues to appeal to adults (16+ and not in education) who wish to re-engage with the sport, as well as those trying basketball for the first time. Funded by England Basketball and delivered by a Ball Again PlayMaker with the emphasis firmly on fun and fitness, the programme continues to be successfully adopted by a broad range of groups and organisations. An estimated 1,700 participants took part in Ball Again sessions during the season.





Over the past twelve months, England Basketball utilised IM Basketball and Ball Again to provide more informal, weekly opportunities for those over the age of fifteen to play basketball.





SHEFFIELD 3 ON 3 TOUR

England Basketball Hosts Record-Breaking 3 on 3 Tournament at Meadowhall Shopping Centre

It was a weekend that started with some of the worst weather conditions imaginable but ended as one of England Basketball's most successful events.

New FIBA Europe records were set at the 3 on 3 Tournament held on the grounds of Meadowhall Shopping Centre's Car Park on 7-8 July in Sheffield. 197 teams took part in 371 games over two days, figures that eclipsed all other 3 on 3 events held by FIBA Europe during the summer of 2012.

This success followed months of planning and a set-up day in horrible weather. The event appeared to be in jeopardy the day before it started, as the set-up crew of England Basketball office staff and FIBA Europe representatives worked a 12-hour marathon in torrential rain that saw a near collapse of the River Don's banks. However, the weather began to improve late on Friday evening and by Saturday morning the sun was shining.

Apart from a short intermission on 7 July due to another downpour, a superb weekend of music, dancers, prize giveaways and 3 on 3 basketball saw an incredible event draw to a close on Sunday evening after capturing the imagination of hundreds of participants and a good number of passing Meadowhall shoppers.

Special thanks and appreciation goes to FIBA Europe for initiating, in 2011 their support for such events with the provision of portable courts, equipment and apparel. Extra thanks go to FIBA Europe's staff and drivers (who transported the courts and equipment in the huge trucks covered by the colourful logos of FIBA Europe). The event could never have been staged in Sheffield without the constant support, leadership and guidance of FIBA Europe's 3 on 3 manager,



RNAMENT, 7-8 JULY 2012

Robert Rieblinger, and his crew members, Elisabeth Cebrian and Felix Förster, plus the truck drivers Frank Stelter and Gerhard Neef.


England Basketball Chief Executive Keith Mair felt that it was the most entertaining, inclusive and enjoyable basketball event he had participated in during his time in the position.

He said:

"It was a wonderful experience and fantastic to see so many basketball people, with a wide range of backgrounds, ages and ethnicities, in one place and enjoying themselves throughout the two days. Our entire staff team, with the event planned and led outstandingly by Graham Blankley and Todd Cauthorn, performed well beyond what should ever be expected of them over three long days, especially throughout what was for many a 12-hour marathon setting up the courts in the horrible Friday weather. There were brilliant contributions too from those who made the event buzz throughout the two days - the constant music and patter of the Funky Town Entertainers, the polished dancers from rugby league's Castleford Tigers Claws and Wakefield Wildcats Dolls, the quality of the army of officials in attendance and last, but certainly not least, the large number of volunteers who assisted in so many different ways. It is sincerely hoped that the inspiration for this event, instigated by FIBA Europe and its 3 on 3 manager Robert Rieblinger, leads to similar activities throughout England that provide regular, enjoyable and informal opportunities to play basketball."

Over the next two pages we have included a selection of photos and a list of winners from the 2012 Sheffield 3 on 3 Tournament.

Thanks to Elisabeth 'Betty' Cebrian and Robert Rieblinger from FIBA Europe for helping to make the Sheffield 3 on 3 a reality.



DAY 1

WINNERS

Cyborgs North East 8 Bury Blue Devils North East 6 SFX College 1 Hatters


COMPETITION Open Male U18 Male U18 Female U16 Male U14 Male U14 Female

"It was a wonderful experience and fantastic to see so many basketball people, with a wide range of backgrounds, ages and ethnicities, in one place and enjoying themselves throughout the two days."

Keith Mair **Chief Executive, England Basketball**



Joel Madourie from Next Generation wins the Slam Dunk Competition on Saturday 7 July



















DAY 2

WINNERS Mansfield Giants A1 Supernova Jets Elton High School Dragon Masters

COMPETITION Open Female U17 Male U15 Male U13 Male I U13 Female Masters Male

Special thanks to:

- * FIBA Europe
- * Funky Town Entertainment
- * Castleford Tigers Claws
- * Wakefield Wildcats Dolls
- * DE Photos
- * MPhotography
- * All the Volunteers!

All photos apart from David Turner courtesy MPhotography David Turner photo courtesy www.dephoto.co.uk

VOLUNTEER AWARDS 2012

The Annual Volunteer Awards Function was held for the seventh time on Saturday 15 September 2012 at the National Motorcycle Museum near Birmingham.

The event provides an opportunity to honour and recognise those people who volunteer their services on a local, regional and national scale throughout England.

The full list of Awards Finalists as well as the 2012 Winners are outlined here.

Harry Errington Award Volunteer Administrator of the Year

IAN LLOYD (Padgate) Presented by Anne Baverstock, Brighton Phoenix

lan's work with his local club has seen it with no less than nine teams for the upcoming season. "The club has grown in the last 12 months in no small part due to lan's commitment, management and persistence in supporting and developing our members. The Year 10 and 11 players are committed to developing the younger players, mirroring lan's dedication and passion for the club."

KK Mitchell Award Volunteer Official of the Year

MARILYN WARD (Brightlingsea Sledgehammers) Presented by Grace Jacca, England Basketball Board

Marilyn has been a table official for nearly 40 years having entered the sport through meeting her now husband (pictured) George. She is still a very active official and dedicates a lot of her time to mentor up and coming table officials in the Essex and Suffolk area.

Pete Jacques Award Volunteer Court Announcer of the Year

NIGEL CASH and STEVE WILLIAMS (England Basketball) Presented by Pauline Jacques

Nigel and Steve are regular volunteers at major England Basketball events with Steve organising the music and Nigel announcing the games. Having met through basketball in Derby, the pair took up the challenge of announcing games at Moorways and their professional and skilful approach has seen them recognised by being asked to contribute at many events.

Brian Dobson Award Volunteer Team Manager of the Year

KAREN PERRIER (Brighton Cougars) Presented by Emily Clarke, team manager England U18 Men

As well as her club duties, Karen is also team manager for the South East Regional U13 Boys team and was praised in her nomination for the quality of the work that she does in those roles. "Karen personifies the volunteer ethic at its highest standard. She is a leader and a worker, wanting the best for young people and going beyond expectations to make it happen.









VOLUNTEER AWARDS 2012

Young Volunteer of the Year



AMY LINTON (Ipswich) Presented by Sadie Mason, team manager England U18 Women

As well as still playing for Ipswich, Amy has helped coach the East U13 girls' team, her school's team and the club's community sessions and was one of the attendees of the inaugural England Basketball Young Coach Academy. "I cannot think there will be many young people that have volunteered across such a broad spectrum within basketball, across coaching, refereeing and officiating. She has helped local primary school children, through to local sixth form/college students up to parent participation coaching and officiating."

Young Volunteer Coach of the Year



JAKE CHIDGEY (Bridgwater Bucaneers) Presented by Matt Newby, team leader England 3x3 Men

As well as coaching the junior members of the club, Jake is also a major member of the club's committee, with his energy and enthusiasm hepling to drive the club forward. His nominator was keen to point out that he wasn't nominated for his natural ability to relate with the players or for his can do attitude or for his skill in coaching the young players. He was nominated for his ability to build on the players' confidence and self esteem and for his infectious passion and enthusiasm for the game.

Club Volunteer of the Year



STEVE BRAKER (Nottingham Hoods) Presented by Ken Charles, President Emeritus England Basketball

As well as being team manager for the senior team, Steve also organises fund raising events, referees, produces programmes and does 'stats'. "Steve works tirelessly supporting the club in his duties. Without Steve we would struggle to provide the team with support."

Volunteer Family of the Year



THE LAMBROS FAMILY (Kingston Wildcats) Presented by David Meli, Sport England

Andy and Claire Lambros have six children but still manage to be heavily involved in basketball. Four of the children play and are also officials - either refereeing or on the table. Last season Andy took the lead in organising Surrey girls' training at U13, U15 and U17 levels and also a Surrey County Cup for girls' teams, with the remainder of the family playing, officiating or being the official photographer.

FULL LIST OF FINALISTS - 2012 ENGLAND BASKETBALL VOLUNTEER AWARDS

Nominee and Nominating Club (if applicable)

Anne Baverstock (Brighton Phoenix) Steve Braker (Nottingham Hoods) Nigel Cash (England Basketball) Jake Chidgey (Bridgwater Bucaneers) Chris Giles (Guildford Heat) Brad Hampson (Space Invaders) Rida Iqbal (Northants) Lambros Family (Kingston Wildcats) CJ Lee (Solent Suns) Amy Linton (Ipswich) Ian Lloyd (Padgate) Karen Perrier (Brighton Cougars) Marilyn Ward (Brightlingsea Sledgehammers)

KK Mitchell Award Volunteer Coach of the Year

Kelvin Facey (Newham All Star Sports Academy) was presented with the John Sage Award (Volunteer Coach of the Year) but was unable to attend the event in September. He was presented with the award by Mr Humphrey Long (see below) at the U15 and U13 Final Fours held in London.



AGUE

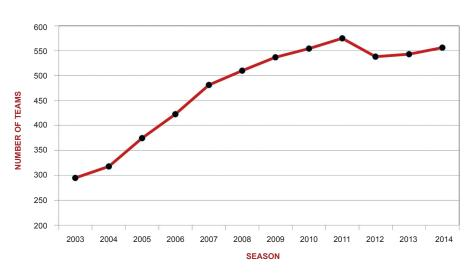


Bristol Academy Flyers' guard Greg Streete drives against Leeds Carnegie's Rob Marsden at the 2013 Sportscover National Cup Finals

20

National League Team Entries (2002-03 up to 2013-14)

	02-03	03-04	04-05	05-06	06-07	07-08	08-09	09-10	10-11	11-12	12-13	13-14
Number of teams												
Senior	64	70	75	90	109	114	116	130	135	129	129	131
U16 to U18	139	138	167	188	220	228	237	227	247	230	236	255
U13 to U15	92	110	133	145	151	168	184	197	193	179	178	170
Total Teams	295	318	375	423	480	510	537	554	575	538	543	556



England Basketball League Sponsorship

In October 2012 England Basketball announced a one-year naming rights partnership with used car sales specialists, VCARS.co.uk. Under the new contract with England Basketball, VCARS.co.uk adopted the naming rights for England Basketball's seven men's divisions and four women's divisions.

Specialist sports insurance brokers, Sportscover, sponsored major events run by England Basketball for the fifth consecutive year.

In 2008 Sportscover started their involvement with England Basketball by sponsoring the Final Fours senior playoffs. The following five years saw them act as major sponsors for the Men's and Women's National Cup Finals. Sponsorship was also received for

Sáden

this year's Finals from Sheffield City Council and Spinnaker Print Limited.

Manchester City Council continued their financial support with sponsorship of the EBL Senior Final Fours, held again at the Amaechi Basketball Centre in April 2013.

Both Sportscover and Manchester City Council have agreed to continue their sponsorship of these England Basketball events.

Ransome Sporting Goods have also continued their valued support of England Basketball, providing Baden match balls to all teams as well as sponsoring the Sureshot National Cup competitions for U18 and U16 leagues.





MANCHESTER CITY COUNCIL

2012-13 Season Champions

COMPETITION British Basketball League VCARS.co.uk Division One Men VCARS.co.uk Division One Women VCARS.co.uk Division Two Men VCARS.co.uk Division Two Women Midlands South East London Westside VCARS.co.uk Division Two Women Midlands South West Birmingham Mets VCARS.co.uk Division Two Women North VCARS.co.uk Division Three Men North VCARS.co.uk Division Three Men South VCARS.co.uk Division Four Men Midlands VCARS.co.uk Division Four Men North VCARS.co.uk Division Four Men South East VCARS.co.uk Division Four Men South West

British Basketball League - Playoffs VCARS.co.uk Division One Men - Plavoffs VCARS.co.uk Division One Women - Playoffs VCARS.co.uk Division Two Men - Playoffs VCARS.co.uk Division Two Women - Playoffs VCARS.co.uk Division Three Men - Playoffs VCARS.co.uk Division Four Men - Playoffs

British Basketball League Cup Men's National Cup Women's National Cup British Basketball League Trophy Men's National Trophy Women's National Trophy Patrons Cup National Shield Founders Cup Women's Founders Cup

Sureshot National Cup - Under 18 Men Sureshot National Cup - Under 18 Women Sureshot National Cup - Under 16 Boys Sureshot National Cup - Under 16 Girls

Under 18 Men - Playoffs Under 18 Women - Playoffs Under 16 Boys - Playoffs Under 16 Girls - Plavoffs Under 15 Boys - Playoffs Under 14 Boys - Playoffs Under 14 Girls - Playoffs Under 13 Boys - Playoffs

PLAYERS OF THE YEAR

VCARS.co.uk Division One Men VCARS.co.uk Division One Women VCARS.co.uk Division Two Men VCARS.co.uk Division Two Women Midlands South East Becky Lear VCARS.co.uk Division Two Women Midlands South West Gemma Salmon VCARS.co.uk Division Two Women North VCARS.co.uk Division Three Men North VCARS.co.uk Division Three Men South VCARS.co.uk Division Four Men Midlands VCARS.co.uk Division Four Men North Alan Duppa VCARS.co.uk Division Four Men South East David Akibo VCARS.co.uk Division Four Men South West Ben Clarke

COACHES OF THE YEAR

VCARS.co.uk Division One Men Marc Steutel VCARS.co.uk Division One Women Mark Clark VCARS.co.uk Division Two Men Sam Stiller VCARS.co.uk Division Two Women Midlands South East Manuel Pena-Garces VCARS.co.uk Division Two Women Midlands South West Gareth Till VCARS.co.uk Division Two Women North Mark Gunn VCARS.co.uk Division Three Men North Malcolm Casson VCARS.co.uk Division Three Men South Matthew Hatchell VCARS.co.uk Division Four Men Midlands Graham Yates VCARS.co.uk Division Four Men North Tony Hanson VCARS.co.uk Division Four Men South East Frank Holloway VCARS.co.uk Division Four Men South West Robert Banks ENGLISH PLAYERS OF THE YEAR* NAME

Senior Men Senior Women Under 18 Men Under 18 Women Under 16 Men Under 16 Women

Leicester Riders Reading Rockets City of Sheffield Hatters

CHAMPIONS

Newham Neptunes Bradford Dragons Huddersfield Heat Worcester Wolves II Northants Thunder Tees Valley Mohawks II Barking Abbey Bracknell Cobras

Leicester Riders Reading Rockets City of Sheffield Hatters Newham Neptunes **Birmingham Mets** Plymouth Marjon Bracknell Cobras

Leicester Riders Leeds Carnegie City of Sheffield Hatters Sheffield Sharks Essex Leopards Bradford Dragons Newham Neptunes Huddersfield Heat Preston Pride Camden Panthers

Bristol Academy Flyers Sevenoaks Suns Newham All Star Sports Academy Derby Trailblazers GCA - Haringey Angels

Manchester Magic Hertfordshire Warriors Manchester Magic GCA - Haringey Angels Peckham Pride **Cheshire Jets** GCA - Haringey Angels Newham All Star Sports Academy

Luke Nelson Stef Collins Matthew Gwynne Vilma Jurgaityte Steven Gayle Leigh Greenan Leon Henry

NAME

NAME

Joel Freeland

Luke Nelson

Natalie Stafford

Leah McDerment

Harriet Ottewill-Soulsby

Dwayne Lautier-Ogunleye

RUNNERS UP

Newcastle Eagles Bristol Academy Flyers Nottingham Wildcats Manchester Magic Reading Rockets Bristol Storm Mansfield Giants Derby Trailblazers II Ipswich Tomcats Sporting Club Albion Stockport Spartans University of East London (NASSA) Oxford Hoops

Newcastle Eagles Worthing Thunder Barking Abbey Manchester Magic Bristol Storm Canary Wharf London Lituanica Tees Valley Mohawks II

Newcastle Eagles Bristol Academy Flyers Team Northumbria Leicester Riders Tees Valley Mohawks Northamptonshire Titans Glamorgan Gladiators London Greenhouse Pioneers London Lrytas Academy Fast Kent Blitz

Lewisham Thunder GCA - Haringey Angels Southend Swifts

Barking & Dagenham Thunder Sevenoaks Suns Notts Nova Manchester Mystics Haringev Hawks Lewisham Thunder Sevenoaks Suns London Feltham Warriors

TEAM Reading Rockets **UWIC Archers** Glamorgan Gladiators Reading Rockets Birmingham Mets Bradford Dragons Rossendale Raptors Ipswich Tomcats Northants Thunder Mold Magic Barking Abbey Bracknell Cobras

TEAM Team Northumbria

Barking Abbey Newham Neptunes London Westside Bristol Storm Bradford Dragons Sefton Stars Plymouth Marjon Northants Thunder Tees Valley Mohawks II Barking Abbey Bracknell Cobras CLUB

Portland Trailblazers - USA Sydney Flames - Australia Reading Rockets Loughborough Riders Bristol Academy Flyers Barking Abbey

SPORTSCOVER NATIONAL **CUP FINALS**

Ponds Forge International Sports Centre, Sheffield, 27 January 2013

2013 SPORTSCOVER

Women's National Cup Final

City of Sheffield Hatters 67 Team Northumbria 55 MVP - Stephanie Gandy, City of Sheffield

Men's National Cup Final

Bristol Academy Flyers 64 Leeds Carnegie 66 MVP - Henry Wilkins, Leeds Carnegie



SENIOR FINAL FOURS

Amaechi Basketball Centre, Manchester, 27/28 April 2013



VCARS.co.uk Division 1 Women

Semi Finals City of Sheffield Hatters 66 Loughborough Students Riders 61

Nottingham Wildcats 44 Barking Abbey 63

Final City of Sheffield Hatters 70 Barking Abbey 57 MVP - Julie Page, City of Sheffield

VCARS.co.uk Division 1 Men

Semi Finals Reading Rockets 75 Essex Leopards 70 (overtime)

Worthing Thunder 54 Team Northumbria 53

Final Reading Rockets 88 Worthing Thunder 57 MVP - Lewis Champion, Reading

VCARS.co.uk Division 2 Men

Final Newham Neptunes 85 Manchester Magic 66 MVP - Karolis Stepanavicius, Newham



* These are National Teams' awards in recognition of outstanding and consistent leadership, teamwork and application based on performances on court, off court, in training and in competition ENGLAND BASKETBALL ANNUAL REPORT 2012-2013



SENIOR MEN

BRITISH BASKETBALL LEAGUE

os		W	L	Pts	
1	Leicester Riders	30	3	60	
2	Newcastle Eagles	25	8	50	
3	Glasgow Rocks	21	12	42	
4	Surrey Heat	21	12	42	
5	Worcester Wolves	20	13	40	
6	Plymouth Raiders	19	14	38	
7	Sheffield Sharks	17	16	34	
3	London Lions	13	20	26	
9	Manchester Giants	12	21	24	
10	Durham Wildcats	10	23	20	
11	Cheshire Phoenix	10	23	20	
12	Mersey Tigers	0	33	0	

VCARS.CO.UK DIVISION ONE MEN

Pos		W	L	Pts
1	Reading Rockets	22	4	44
2	Bristol Academy Flyers	18	8	36
3	Team Northumbria	17	9	34
4	Essex Leopards	16	10	32
5	Tees Valley Mohawks	16	10	32
6	Leeds Carnegie	16	10	32
7	Worthing Thunder	13	13	26
8	Leicester Warriors	12	14	24
9	Medway Park Crusaders	12	14	24
10	Hemel Storm	11	15	22
11	Westminster Warriors	10	16	20
12	Bradford Dragons	10	16	20
13	Derby Trailblazers	6	20	12
14	LSBU Brixton Topcats	3	23	6

VCARS.CO.UK DIVISION TWO MEN

-				-
Pos		W	L	Pts
1	Newham Neptunes	17	3	34
2	Manchester Magic	15	7	30
3	Eastside Eagles London	14	8	28
4	Killamarsh Derbyshire Arrows	13	9	26
5	Loughboro' Students Riders	12	9	24
6	PAWS London Capitals	17	5	22
7	Glamorgan Gladiators	10	8	18
8	Mansfield Giants	8	14	16
9	London Westside	7	14	14
10	London Utd-Harefield Acad	7	15	14
11	Team Solent	4	18	8
12	Birmingham Mets	3	17	6

VCARS.CO.UK DIVISION THREE MEN

NORTH

Pos		W	L	Pts
1	Huddersfield Heat	19	3	38
2	Derby Trailblazers II	16	6	32
3	City Of Sheffield Saints	15	7	30
4	Sefton Stars	14	8	28
5	Sheffield Sabres	14	8	28
6	Rossendale Raptors	14	8	28
7	Nottingham Hoods	12	10	24
8	Stockport Falcons	10	12	20
9	Birmingham A's	11	11	14
10	Middlesbrough Lions	3	19	6
11	Leeds Carnegie II	3	19	6
12	Shropshire Warriors	1	21	2

SOUTH

Pos		W	L	Pts
1	Worcester Wolves II	15	3	30
2	Ipswich Tomcats	14	4	28
3	Canary W. London Lituanica	a 13	5	26
4	Plymouth Marjon	12	6	24
5	London Greenhouse Pioneer	s 10	8	20
6	Hackney White Heat	8	9	16
7	Solent Kestrels	7	10	14
8	Cardiff Met Archers	4	14	8
9	Ealing Phoenicians	3	15	6
10	Oxford Brookes University	3	15	6

VCARS.CO.UK DIVISION FOUR MEN

NORTH

Pos 1 Tees Valley Mohawks II 2 Stockport Spartans 3 Mold Magic 4 Newcastle U-L Coll Knights 5 Hull Wasps 6 Bradford Dragons II 7 Stockport Falcons II 8 Liverpool	W 11 10 8 7 3 3 1	L 3 4 6 7 9 11 11	Pts 22 20 16 14 6 2
-------------------------------------------------------------------------------------------------------------------------------------------------------------------------------------------------------------------------------------------------------------------	----------------------------------------	----------------------------------------	---------------------------------------

Pos		w	L	Pts
P05	Northants Thunder	13	1	26
2	Sporting Club Albion	9	5	18
3	Birmingham Mets II	7	6	14
4	Bromsgrove Bears	6	8	12
5	Derby Trailblazers III	6	8	12
6	Leicester Warriors II	5	8	10
7	Loughboro' Students Riders II	5	9	10
8	College of West Anglia Fury	4	10	8
SOU	TH WEST			
Pos		W	L	Pts
1	Bracknell Cobras	18	0	36
2	Oxford Hoops	12	6	24
3	Univ of Chichester Thunder	11	7	22
4	Bristol Academy Flyers II	10	8	20
5	Reading Rockets II	8	10	16 16
6 7	Southampton Uni Sharks Team Gloster Jets	8 7	10 11	16
8	Woking Blackhawk Flyers	7	11	14
9	Bristol Storm	6	12	12
10	Swindon Shock	3	15	6
SOU	TH EAST			
Pos		w	L	Pts
1	Barking Abbey	15	3	30
2	UEL NASSA	12	6	24
3	Croydon Cougars	11	7	22
4	Brentwood Fire	11	7	22
5	Hertfordshire Warriors	9	9	18
6	Southend Scorpions	8	10	16
7	Medway Park Crusaders II	7	11	14
8	Ware Rebels	6	11	12
9 10	Greenwich Titans	6 4	12 13	12 8
10	London Westside II	4	13	8
S	ENIOR WOME	ΞN		
VCA	RS.CO.UK DIVISION O	NE \	NON	IEN

MIDLANDS

Pos		W	L	Pts
1	City Of Sheffield Hatters	17	0	34
2	Nottingham Wildcats	13	5	26
3	Barking Abbey	13	5	26
4	Loughboro' Students Riders	12	6	24
5	Cardiff Archers	9	9	18
6	Team Northumbria	9	9	16
7	Sevenoaks Suns	7	11	14
8	Leeds Carnegie	6	12	12
9	Manchester Mystics	3	15	6
10	Newham Stars	0	17	-2

VCARS.CO.UK DIVISION TWO WOMEN

NORTH

Pos 1 2 3 4 5 6 MIDL	Bradford Dragons Mansfield Giants Bury Blue Devils Setton Starlights Sunderland City Predators Doncaster Danum Eagles ANDS SOUTH WEST	W 13 9 9 8 2 1	L 2 5 4 11 14	Pts 26 18 18 16 4 2
Pos 1 2 3 4 5 6 7 8 9	Birmingham Mets Bristol Storm Northamptonshire Titans Cardiff Celts Cardiff Archers II Loughboro' Students Riders II Nottingham Wildcats II Bromsgrove Bears Leicester Warriors	W 14 13 12 11 7 6 4 3 2	L 2 4 5 9 10 12 13 14	Pts 28 26 24 22 14 12 8 6 4
MIDL	ANDS SOUTH EAST			
Pos 1 2 3 4 5 6 7 8 9	London Westside Reading Rockets Solent Suns Oxford Sevenoaks Suns Juniors Oaklands College Wolves Worthing Thunder Belles Ipswich Bobcats LSBU Brixton Topcats	W 15 12 9 5 4 4 2 4	L 1 4 7 9 10 12 11	Pts 30 24 24 18 10 8 8 4 2

YOUTH LEAGUES

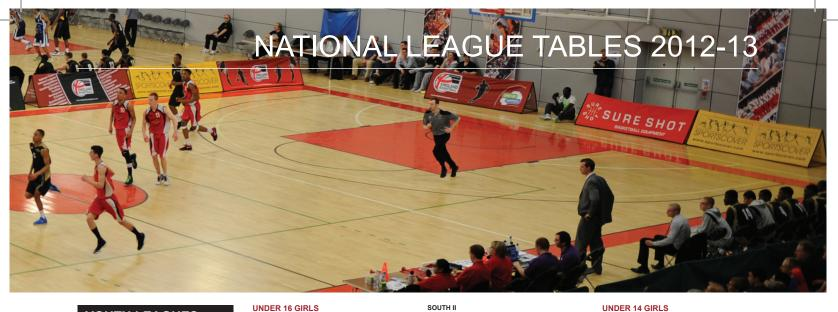
UNDER 18 MEN

PREMIER NORTH

PREMIER NORTH				
9 10 11 12	Leeds Carnegie Trafford City Of Birmingham	6	16 15 17	Pts 66 58 52 50 44 40 34 33 33 32 24
	Westminster Warriors London Utd-Harefield Acad I Solent Kestrels Bhasvic Worthing Thunder Lewisham Thunder Bristol Academy Flyers Medway Park Crusaders London Greenhouse Pioneers Reading Rockets Academy Plymouth Marjon London Feltham Warriors TH EAST CONFERENCE			Pts 52 50 50 44 41 38 32 29 28 18
Pos 1 2 3 4 5 6 7 8 9 10 11	Tees Valley Mohawks Doncaster Danum Eagles Sheffield Junior Sharks York Eagles Rotherham Hawks Gateshead Tornadoes Killamarsh Derbyshire Arrows Bradford College Dragons Durham Wildcats Sheffield Junior Sharks II	W 17 16 12 11 11 7 6 3 0	L 3 4 8 9 7 13 12 12 16 18	Pts 54 52 51 44 42 38 34 32 28 24 16
NOR	TH WEST CONFERENCE			
Pos 1 2 3 4 5 6 7 8 9	Preston Pride Manchester Magic II Barrow Thorns Childwall Tigers Oldham Titans Bury Blue Devils Liverpool Cheshire Jets II	W 15 14 10 9 6 5 3 0	L 1 6 7 9 11 12 16	Pts 46 44 36 34 27 25 21 14
3 4 5 6 7 8 9 10 11	Birmingham A's Worcester Wolves Derby Trailblazers Birmingham Mets Ilkeston Outlaws Shropshire Warriors Notts Nova YH Leicester Sparks City of Birmingham II Sporting Club Albion Bournville Bears	18 16 15 14 11 11 8 8 4 3	L 2 3 5 6 9 11 11 16 20	Pts 56 51 50 47 42 42 35 32 28 25 20
EASI	CONFERENCE			
Pos 1 2 3 4 5 6 7 8	Bucks Hornets Cambridge Cats Milton Keynes Lions Ipswich Tomcats Hemel Storm Hertfordshire Warriors Southend Swifts Barnet Bulldogs	W 11 11 9 6 4 3 0	L 3 3 4 8 9 11 14	Pts 36 36 31 26 21 19 14

SOUTH I CONFERENCE

Pos 1 2 3 4 5 6 7 8 9 10	Kingston Wildcats SoB Surrey Rams Bracknell Cobras London Emperors Brighton Phoenix Croydon Cougars Reading Rockets Academy II Spelthorne Atoms Solent Kestrels II Woking Blackhawks	W 16 14 13 11 8 8 8 7 4 0	L 2 4 5 6 10 10 10 11 13 18	Pts 50 46 44 39 34 34 34 32 25 17
	TH II CONFERENCE			
Pos 1 2 3 4 5 6 7 8 9 10	Islington Panthers Barking / Dagenham Thunder Haringey Hawks Greenwich Titans Brixton Topcats Newham Youngbloods London Ot-Harefield Acad II Hackney White Heat Enfield Truth	12 11 10 8 8	L 1 2 6 7 8 9 13 15 18	Pts 52 47 41 39 38 33 25 22 17
	TH WEST CONFERENCE			Dia
Pos 1 2 3 4 5 6 7 8	Team Gloster Jets Bristol Storm - Thunder Vale Basketball (Cardiff) Taunton Tigers ABC Gwent Millifield Knights Bristol Storm - Lightning Wiltshire Wolves	W 14 10 9 8 8 3 1 2	L 0 4 5 6 10 13 11	Pts 42 34 32 29 29 19 15 14
UNE	DER 18 WOMEN			
NOR	тн			
Pos 1 2 3 4 5 6 7 8	Bury Blue Devils Manchester Mystics City of Sheffield Hatters Cheshire Panthers Hatfield Fliers Leeds Carnegie Stockport Lapwings Newcastle Eagles	W 18 17 11 6 6 6 2	L 3 4 10 15 15 15 19	Pts 57 55 43 33 33 33 24
MIDL	ANDS SOUTH WEST			
Pos 1 2 3 4 5 6 7	Hertfordshire Warriors Northants Lightning Reading Rockets Sporting Club Albion Bucks Homets Bristol Storm Chiltern Pumas	W 16 12 11 11 8 4 0	L 2 7 6 10 14 17	Pts 50 42 40 39 33 26 17
SOU	тн			
Pos 1 2 3 4 5 6 7 8	Sevenoaks Suns GCA - Haringey Angels Eastside Eagles Southend Swifts Peckham Pride Lewisham Thunder London Utd - Harefield Acad Brixton Topcats	W 13 13 8 7 4 2 0	L 1 6 6 10 12 13	Pts 40 30 30 26 22 18 12
	DER 16 BOYS			
	MIER NORTH			
Pos 1 2 3 4 5 6 7 8 9 10 11	Manchester Magic Notts Nova Derby Trailblazers Northamptonshire Titans Sheffield Junior Sharks Cheshire Panthers City Of Birmingham Cheshire Jets Trafford Northants Thunder Leeds Carnegie	W 19 17 16 13 10 7 6 6 5 3	L 1 3 4 7 9 12 14 13 14 17	Pts 58 54 52 46 39 33 32 32 31 29 26



YOUTH LEAGUES (CONT)

UNDER 16 BOYS (cont)

PREN	NER SOUTH			
Pos 1 2 3 4 5 5 7 7 3 9 10 11 12	Newham All Star SA Haringey Hawks London Greenhouse Pioneers Hertfordshire Warriors Solent Kestrels Westminster Warriors Medway Park Crusaders Brentwood Fire Plymouth Marjon Worthing Thunder Juniors Reading Rockets Ipswich Tomcats	W 21 19 18 17 13 12 8 7 5 2 1	L 1 3 4 5 9 10 14 14 14 16 20 21	Pts 64 60 58 56 48 46 38 38 35 31 26 24
	York Eagles Newcastle Eagles Killamarsh Derbyshire Arrows Preston Pride Oldham Titans Barrow Thorns Bury Blue Devils York Eagles II Bradford College Dragons Durham Wildcats	W 16 14 14 14 8 8 8 3 2 1	9 15	Pts 50 46 45 45 34 33 23 21 19
	ANDS NORTH WEST CONF	ERE	NCE	
Pos 1 2 3 4 5 6				Pts 47 42 42 38 33 22 18
	ANDS SOUTH CONFERENC			
Pos 1 2 3 4 5 7 3	Hemel Storm Milton Keynes Lions YH Leicester Flame Leicester Warriors Cambridge Cats Hertfordshire Warriors II Southend Scorpions Bedfordshire Knights	W 12 11 10 8 5 5 2 1	L 2 4 5 9 11 12	Pts 38 34 34 29 24 24 16 12
5001	H CONFERENCE			
Pos 1 2 3 4 5 5 6 7 8 9	Kingston Wildcats SoB Barking / Dagenham Thunder Lewisham Thunder Newham Youngbloods Peckham Pride London Utd - Harefield Acad London Emperors Croydon Cougars Surrey Rams	W 13 10 10 8 8 4 4 0	L 3 6 5 7 8 11 12 15	Pts 42 42 36 35 31 31 22 21 15
	H WEST CONFERENCE			
		w	L	Pts
1 2 3 4 5 6 7	Bristol Academy Flyers Swindon Sonics Torbay Tigers Taunton Tigers Team Gloster Jets Dorset Storm Worcester Wolves Stroud Sharks Bristol Storm Taunton Tigers II	W 17 14 13 10 9 8 5 5 0	1 4 5 8 9 10 13 13 18	52 46 44 38 36 36 34 28 27 18

UNDER 16 GIRLS NORTH

Pos

Pos

1 2

Manchester Mystics City Of Sheffield Hatters Cheshire Panthers Trafford Barrow Thorns Hattield Filers Leeds Carnegie Newcastle Eagles Bury Blue Devils Sefton Stars W 18 16 12 11 9 8 7 4 3 1 L 0 2 6 7 8 10 14 15 17 MIDLANDS SOUTH WEST L 1 4 3 12 9 12 14 12 16 18 W 19 16 16 8 9 6 5 6 3 1 Hertfordshire Warriors Northants Lightning Northants Lightning Too Nottingham Wildcats Solent Suns Bristol Storm Bromsgrove Bears Team Gloster Jets Bucks Hornets Wiltshire Demons Reading Rockets

SOUTH						
Pos 1 2 3 4 5 6 7 8 9	GCA - Haringey Angels Sevenoaks Suns Southend Swifts Ipswich Bobcats Hounslow Hawks Newham Youngbloods Mole Valley Phoenix Worthing Thunder Juniors Kingston Wildcats SoB	W 15 14 13 9 8 6 4 3 0	L 1 2 3 7 8 10 12 13 16	Pts 46 44 32 38 23 17 16		

UNDER 15 BOYS

MIDLANDS

MIDI	ANDS		
Pos		w	L
1	Notts Nova	16	2
2	YH Leicester Dynamite	16	2
3	City of Birmingham	13	5
4	Northants Thunder	12	6
5	Northamptonshire Titans	11	7
6	Coventry Trojans	10	8
7	Derby Trailblazers	6	12
8	City of Birmingham Bulls	4	14
9	Coventry Tornadoes	2	16
10	Bromsgrove Bears	0	18
NOR	TH EAST		
NOR Pos	TH EAST	w	L
	TH EAST Killamarsh Derbyshire Arrows		L 0
Pos			L 0 2
Pos 1	Killamarsh Derbyshire Arrows	14	
Pos 1 2	Killamarsh Derbyshire Arrows Newcastle Eagles	14 12	2
Pos 1 2 3	Killamarsh Derbyshire Arrows Newcastle Eagles Sheffield Saints	14 12 10	2 4
Pos 1 2 3 4 5 6	Killamarsh Derbyshire Arrows Newcastle Eagles Sheffield Saints Rotherham Hawks Leeds Tigers Leeds Carnegie II	14 12 10 7 6 3	2 4 7
Pos 1 2 3 4 5	Killamarsh Derbyshire Arrows Newcastle Eagles Sheffield Saints Rotherham Hawks Leeds Tigers	14 12 10 7 6 3 2	2 4 7 8
Pos 1 2 3 4 5 6	Killamarsh Derbyshire Arrows Newcastle Eagles Sheffield Saints Rotherham Hawks Leeds Tigers Leeds Carnegie II	14 12 10 7 6 3	2 4 7 8 10

Pos W 19 17 15 14 8 6 3 0 L 2 6 7 13 13 18 20 Manchester Magic Cheshire Jets Cheshire Panthers Stockport Falcons Trafford Sefton Stars Stockport Spartans Shropshire Warriors SOUTH I W L Pts

Pos		W	L	Pts
1	Peckham Pride	15	1	46
2	Haringey Hawks	14	2	44
3	Worthing Thunder Juniors	12	4	40
4	Newham All Star SA	9	7	34
5	Newham Youngbloods	8	8	32
6	London Westside Rangers	7	9	30
7	Islington Panthers	5	11	25
8	Brighton Phoenix	2	14	20
9	London Lrytas Academy	0	16	16

P 1 2 3 4 5 6 7 8 9 1	Eastside Eagles Enfield Truth Barnet Bulldogs Harlow Hawks Ware Rebels London Spartans	W 18 16 12 11 11 5 3 3 2	L 0 2 6 7 11 13 14 13 15
s	OUTH III		
P 1 2 3 4 5 6 7 8	Oxford Hoops	W 13 13 8 6 4 2 0	L 1 6 5 8 11 14
ι	INDER 14 BOYS		
N	ORTH EAST		
P 1 2 3 4 5 6 7 8 9 1	Bradford Dragons Doncaster Danum Eagles Gateshead Tornadoes York Eagles Barnsley Leaders Durham Wildcats Leeds Tigers	W 17 16 14 13 7 6 5 3 2	L 1 2 4 5 11 12 11 12 15 16
N	ORTH WEST		
1 2 3 4 5 6 7 8	Stockport Spartans Cheshire Panthers	W 14 12 10 6 5 3 0	L 0 2 4 8 9 11 14
	0S	w	L
1 2 3 4 5 6 7 8 9 1	Northamptonshire Titans City of Birmingham Notts Nova YH Leicester Blaze Milton Keynes Lions Team Wolverhampton Slam Derby Trailblazers Leicester Warriors Northants Thunder	18 16 10 10	0 2 8 8 9 12 12 14 15
s	OUTH I		
P 1 2 3 4 5 6 7 8 9 1 1 1	Newham All Star Sports Acad Ipswich Tomcats Medway Park Crusaders Newham Youngbloods Brentwood Fire Lond Ghouse Pioneers South Barking / Dagenham Thunder Lond Ghouse Pioneers North	14 11 11 7 7	L 3 4 5 8 11 15 15 18 21

SOUTH II

Pos		W	L	Pt
1	Hertfordshire Warriors	15	1	46
2	Kingston Wildcats SoB	13	3	42
3	Worthing Thunder Juniors	13	3	42
4	Surrey Rams	9	7	34
5	Reading Rockets	8	8	32
6	Solent Kestrels	6	10	28
7	Woking Blackhawks	5	11	26
8	Portsmouth City	3	13	22
9	Dorset Storm	0	16	16

UNDER 14 GIRLS

NORTH

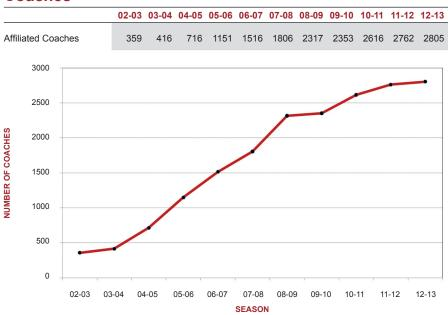
NOR	ГН			
Pos		w	L	Pts
1	Manchester Mystics	20	0	60
2	Barrow Thorns	18	2	56
3	Nottingham Wildcats	16	4	52
4	Bury Blue Devils	13 13	7	46
5 6	Stockport Lapwings Newcastle Eagles	13 8	7 12	46 36
7	Cheshire Panthers	7	13	34
8	City Of Sheffield Hatters	7	13	34
9	Manchester Mystics II	7 5	15	30
10	Stockport Lapwings II	2	18	22
11	Leeds Carnegie	1	19	20
MIDL	ANDS SOUTH			
Pos		w	L	Pts
1	Southend Swifts	15	1	46
2	GCA Haringey Angels	13	3	42
3 4	Northants Lightning	12	3	39
4 5	Ipswich Bobcats Hertfordshire Warriors	11 8	5 8	38 32
6	Brentwood Fire	6	10	28
7	Newham All Star SA	3 2	13	20
8	Newham Youngbloods	2	13	18
9	Norfolk Iceni	1	15	18
SOUT	гн			
Pos		w	L	Pts
1	Sevenoaks Suns	10	0	30
2	Hounslow Hawks	8	2	26
3	London Greenhouse Pioneers		5	18
4	Woking Blackhawks	3	7	16
5	Guildford Goldhawks	2	8	13
6	Bristol Storm	2	8	12
UND	ER 13 BOYS			
NOR	гн			
Pos		w	L	Pts
1	Manchester Magic	14	0	42
2	Sheffield Saints	12	2	38
3	Cheshire Jets	7	7	28
4	Cheshire Panthers	7	6	27
5 6	Manchester Magic II Oldham Titans	6 5	8 9	26 23
7	Leeds Carnegie	3	9 10	19
8	Barrow Thorns	1	13	16
MIDL	ANDS			
-				-
Pos	Laterate Manufact	W 13	L	Pts
1 2	Leicester Warriors YH Leicester Heat	13	0 1	39 37
3	City of Birmingham	10	4	34
4	Notts Nova	8	6	30
5	Derby Trailblazers	5	8	23
6	Mansfield Giants	4	10	22
7	Coventry Tornadoes	1	13	16
8	Shropshire Warriors	1	12	15
MIDL	ANDS SOUTH			
Pos				
1		w	L	Pts
	London Feltham Warriors	13	1	39
2	Hertfordshire Warriors	13 10	1 4	39 34
2 3	Hertfordshire Warriors Bracknell Cobras	13 10 9	1 4 5	39 34 32
2 3 4	Hertfordshire Warriors Bracknell Cobras Bucks Hornets	13 10 9 9	1 4 5 5	39 34 32 31
2 3	Hertfordshire Warriors Bracknell Cobras Bucks Hornets Northants Thunder	13 10 9 9 6	1 4 5	39 34 32
2 3 4 5 6 7	Hertfordshire Warriors Bracknell Cobras Bucks Hornets	13 10 9 6 4 3	1 5 5 8 10 11	39 34 32 31 26 22 20
2 3 4 5 6	Hertfordshire Warriors Bracknell Cobras Bucks Hornets Northants Thunder Milton Keynes Lions	13 10 9 9 6 4	1 4 5 5 8 10	39 34 32 31 26 22
2 3 4 5 6 7	Hertfordshire Warriors Bracknell Cobras Bucks Hornets Northants Thunder Milton Keynes Lions Northamptonshire Titans Reading Rockets	13 10 9 6 4 3	1 5 5 8 10 11	39 34 32 31 26 22 20
2 3 4 5 6 7 8 SOU T	Hertfordshire Warriors Bracknell Cobras Bucks Hornets Northants Thunder Milton Keynes Lions Northamptonshire Titans Reading Rockets	13 10 9 6 4 3 2	1 4 5 8 10 11 12	39 34 32 31 26 22 20 18
2 3 4 5 6 7 8 SOUT Pos	Hertfordshire Warriors Bracknell Cobras Bucks Hornets Northants Thunder Milton Keynes Lions Northamptonshire Titans Reading Rockets	13 10 9 6 4 3 2 W	1 4 5 5 8 10 11 12 L	39 34 32 31 26 22 20 18 Pts
2 3 4 5 6 7 8 SOUT Pos 1	Hertfordshire Warriors Bracknell Cobras Bucks Hornets Northants Thunder Milton Keynes Lions Northamptonshire Titans Reading Rockets TH Brentwood Fire	13 10 9 6 4 3 2 W 16	1 4 5 5 8 10 11 12 L 0	39 34 32 31 26 22 20 18
2 3 4 5 6 7 8 SOUT Pos	Hertfordshire Warriors Bracknell Cobras Bucks Hornets Northants Thunder Milton Keynes Lions Northamptonshire Titans Reading Rockets	13 10 9 6 4 3 2 W	1 4 5 5 8 10 11 12 L	39 34 32 31 26 22 20 18 Pts 48 44 38
2 3 4 5 6 7 8 SOU 7 8 SOU 7 2 3 4	Hertfordshire Warriors Bracknell Cobras Bucks Hornets Northants Thunder Milton Keynes Lions Northamptonshire Titans Reading Rockets TH Brentwood Fire Newham All Star SA	13 10 9 6 4 3 2 W 16 14 11 10	1 4 5 5 8 10 11 12 L 0 2 5 6	39 34 32 31 26 22 20 18 Pts 48 44
2 3 4 5 6 7 8 SOUT Pos 1 2 3 4 5	Hertfordshire Warriors Bracknell Cobras Bucks Hornets Northants Thunder Milton Keynes Lions Northamptonshire Titans Reading Rockets TH Brentwood Fire Newham All Star SA Worthing Thunder Juniors Southend Swifts Solent Kestrels	13 10 9 6 4 3 2 W 16 14 11 10 7	1 4 5 5 8 10 11 12 L 0 2 5 6 7	39 34 32 31 26 22 20 18 Pts 48 44 38 36 28
2 3 4 5 6 7 8 SOU 7 8 SOU 7 2 3 4 5 6	Hertfordshire Warriors Bracknell Cobras Bucks Hornets Northants Thunder Milton Keynes Lions Northamptonshire Titans Reading Rockets TH Brentwood Fire Newham All Star SA Worthing Thunder Juniors Southend Swifts Solent Kestrels Newham Youngbloods	13 10 9 6 4 3 2 W 16 14 11 10 7 5	1 4 5 5 8 10 11 12 L 0 2 5 6 7 10	39 34 32 31 26 22 20 18 Pts 48 44 38 36 28 24
2 3 4 5 6 7 8 SOU 7 8 SOU 7 2 3 4 5 6 7	Hertfordshire Warriors Bracknell Cobras Bucks Hornets Northants Thunder Milton Keynes Lions Northamptonshire Titans Reading Rockets FH Brentwood Fire Newham All Star SA Worthing Thunder Juniors Southend Swifts Solent Kestrels Newham Youngbloods London Spartans	13 10 9 6 4 3 2 W 16 14 11 0 7 5 5	1 4 5 5 8 10 11 12 L 0 2 5 6 7 10 10	39 34 32 31 26 22 20 18 Pts 48 44 38 36 28 24 24
2 3 4 5 6 7 8 SOU 7 8 SOU 7 2 3 4 5 6	Hertfordshire Warriors Bracknell Cobras Bucks Hornets Northants Thunder Milton Keynes Lions Northamptonshire Titans Reading Rockets TH Brentwood Fire Newham All Star SA Worthing Thunder Juniors Southend Swifts Solent Kestrels Newham Youngbloods London Spartans London Spartans	13 10 9 6 4 3 2 W 16 14 11 10 7 5	1 4 5 5 8 10 11 12 L 0 2 5 6 7 10	39 34 32 31 26 22 20 18 Pts 48 44 38 36 28 24
2 3 4 5 6 7 8 SOU 7 8 SOU 7 2 3 4 5 6 7 8	Hertfordshire Warriors Bracknell Cobras Bucks Hornets Northants Thunder Milton Keynes Lions Northamptonshire Titans Reading Rockets FH Brentwood Fire Newham All Star SA Worthing Thunder Juniors Southend Swifts Solent Kestrels Newham Youngbloods London Spartans	13 10 9 6 4 3 2 W 16 14 11 0 7 5 5 2	1 4 5 5 8 10 11 12 L 0 2 5 6 7 10 10 14	39 34 32 31 26 22 20 18 Pts 48 44 38 36 28 24 24 19



AFFILIATION FIGURES (up to 31 May 2013)



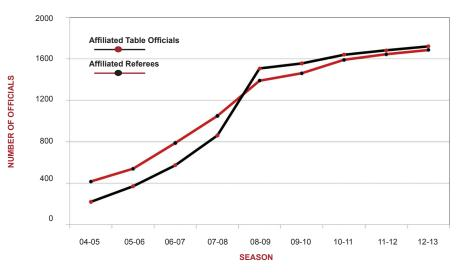
Coaches





Officials

	02-03	03-04	04-05	05-06	06-07	07-08	08-09	09-10	10-11	11-12	12-13
Affiliated Referees	-	-	416	540	789	1050	1391	1462	1591	1645	1687
Affiliated Table Officials	-	-	220	371	574	861	1507	1557	1641	1683	1722





DYNAMIK NATIONAL SCHOOLS COMPETITIONS

The Dynamik National Schools competitions expanded last season to include U13 boys and girls as well as a premier division for U19 women. This increase now sees schools basketball being played nationally at every age group and gender.

In May 2013, 58 schools teams played 58 games in five days across three events, making it one of the biggest spectacles in the England Basketball calendar. The majority of these games were played at Nottingham Wildcats Arena where there was a Final

Fours competition on consecutive weekends (11/12 and 18/19 May) and on 15 May, Fenton Manor in Staffordshire hosted finals for U19 men's and women's premier. The University of East London also held three individual National Schools Finals for U17 girls and boys and U18 girls on 6 April.

Outlined below are the final placings of all age group categories this past season for the Dynamik National Schools Championships.

UNDER	13	UNDER	16 (continued)
Girls		Boys Pre	amier
1st	Croig City Academy (North London)	1st	
	Greig City Aacdemy (North London)		Barking Abbey School (East London)
2nd	St Martin's School (Essex)	2nd	St Bonaventures School (East London)
3rd	Aylesbury High School (Buckinghamshire)	3rd	St Benedict's Catholic School (Derbyshire)
4th	Wirrall Grammar School (Merseyside)	4th	Helsby High School (Cheshire)
Boys		Boys Co	nference
1st	Helsby High School (Cheshire)	1st	Greig City Academy (North London)
2nd	Great Baddow High School (Essex)	2nd	The Cherwell School (Oxfordshire)
3rd	The Holy Trinity School (Sussex)	3rd	The Lancaster School (Leicestershire)
4th	Lampton School (West London)	4th	Allerton High School (West Yorkshire)
UNDER	14	UNDER	17
Girls		Girls	
1st	Greig City Academy (North London)	1st	Northampton Sch For Girls (Northamptonshire)
2nd	Elton High School (Greater Manchester)	2nd	
3rd	Greensward Academy (Essex)	2110	Greig City Academy (North London)
4th	Aylesbury High School (Buckinghamshire)	Boys	
	, , , , , , , , , , , , , , , , , , , ,	1st	Loreto 6th Form College (Greater Manchester)
Boys		2nd	Greig City Academy (North London)
1st	Bridgewater High School (Warrington)		
2nd	Weavers School (Northamptonshire)	UNDER	18
3rd	St Bonaventures School (East London)		
4th	Ivybridge Community College (Devon)	Girls	
		1st	Loreto 6th Form College (Greater Manchester)
UNDER	15	2nd	Greig City Academy (North London)
Girls		Boys	
1st	Greig City Academy (North London)	1st	Loreto 6th Form College (Greater Manchester)
2nd	Northampton Sch For Girls (Northamptonshire)	2nd	St Aloysius College (Central London)
3rd	Elton High School (Greater Manchester)	3rd	County Upper School (Suffolk)
4th	The Holy Trinity School (Sussex)	4th	The Holy Trinity School (Sussex)
Boys Pre	mier	UNDER	19
1st	The Lancaster School (Leicestershire)	UNDER	10
2nd	Saint Francis Xavier College (Merseyside)	Girls Co	nference
3rd	St Bonaventures School (East London)	1st	TASIS England (Surrey)
4th		2nd	
401	St Margaret's CofE School (Merseyside)	Zna	Princes Risborough (Buckinghamshire)
Boys Cor		Girls Pre	
1st	Queen's School (Hertfordshire)	1st	Barking Abbey School (East London)
2nd	The Holy Trinity School (Sussex)	2nd	Loreto 6th Form College (Greater Manchester)
3rd	Greig City Academy (North London)	3rd	Greig City Academy (North London)
4th	St Cuthbert's High School (Tyne & Wear)	4th	Oaklands College (Hertfordshire)
UNDER	16	Boys Pre	emier
		1st	Harris Beckenham (South London)
Girls		2nd	South Glouc & Stroud College (West of England)
1st	St Angela's Ursuline College (East London)	3rd	Barking Abbey School (East London)
2nd	Northampton Sch For Girls (Northamptonshire)	4th	Coplestone High School (Suffolk)
3rd	The Ashcombe School (Surrey)		,
4th	St Peters RC High Sch (Greater Manchester)	Boys Co	nference
		1st	Greig City Academy (North London)
		2nd	Stockport College (Greater Manchester)
		3rd	St Aloysius College (Central London)
		4th	Oldham 6th Form College (Greater Manchester)





In May 2013 58 schools teams played 58 games in five days.



London) Manchester) St Aloysius College (Central London) Oldham 6th Form College (Greater Manchester)

NATIONAL TEAMS

UNDER 18 MEN

Head Coach:	Assistant Coach:
Steve Bucknall	Karl Brown
Team Manager:	Physiotherapist:
Emily Clarke	Eve Emaru
NAME	CLUB
Legend Clifford-Robertin Rowell Graham Tyrell Isaacs Benjamin Mead Luke Nelson Kingsley Okoroh Tamas Okros Dwayne Orija David Sainsbury Elliott Sentance Jordan Spencer Lucas Stivrins	Barking Abbey Lewisham Thunder Westminster Warriors Ipswich Reading Rockets Findlay Prep, USA Manchester Barking Abbey Asefa Estudiantes, Spain Leicester Warriors Milton Keynes Lions USA

2012 EUROPEAN CHAMPIONSHIP (Division B)

Israel	Won	71-58
Belarus	Won	76-63
Romania	Won	60-55
Hungary	Won	63-58
Scotland	Won	95-39
Estonia	Won	73-49
Czech Republic	Lost	55-63
Bosnia & Herzegovina	Lost	63-64
Finland	Won	73-59
	Belarus Romania Hungary Scotland Estonia Czech Republic Bosnia & Herzegovina	BelarusWonRomaniaWonHungaryWonScotlandWonEstoniaWonCzech RepublicLostBosnia & HerzegovinaLost

Len Busch

UND	ER	18	WO	MEN

Head Coach: **Assistant Coach:** Lee Ryan **Team Manager: Physiotherapist:** Sadie Mason Ellen Scott / Kemi Egan

NAME CLUB Haringey Angels Jay-Ann Bravo-Harriott Mollie Campbell Manchester Mystics Cheridene Green Sevenoaks Suns Shequila Joseph Haringey Angels Kaitlyn Lewis Sevenoaks Suns Megan Lewis Sevenoaks Suns **Billie Lucas** Sandringham, Australia Lauren Milligan Hertfordshire Warriors Janice Monakana Haringey Angels **Ashleigh Munns** Sevenoaks Suns Harriet Ottewill-Soulsby Loughborough Students Riders **Michelle Turner** Barking Abbey

2012 EUROPEAN CHAMPIONSHIP (Division B)

RESULTS			
Preliminary Round	FYR of Macedonia	Won	57-53
	Belarus	Lost	67-71
	Latvia	Won	59-48
Second Round	Germany	Won	81-76
	Lithuania	Won	72-62
Semi Final	Portugal	Won	78-71
Final	Belarus	Lost	74-76



9-19 August, Sarajevo, Bosnia & Herzegovina

FINAL STANDINGS

1. Bosnia & Herzegovina 2. Czech Republic
3. ENGLAND
4. Finland
5. Montenegro
6. Estonia
7. Israel
8. Belgium
9. Netherlands
10. Portugal
11. Hungary

12. Austria 13. Iceland

- 14. Sweden
- 15. Romania
- 16. Slovak Republic
- 17. Georgia
- 18. Belarus
- 19. Luxembourg
- 20. Norway
- 21. Switzerland
- 22. Scotland



26 July - 5 August, Strumica, FYR of Macedonia

FINAL STANDINGS

- 1. Belarus 2. ENGLAND
- 3. Portugal
- 4. Hungary
- 5. Bulgaria
- 6. Denmark
- 7. Lithuania
- 8. Germany
- 9. Latvia

- 10. Austria 11. Finland
- 12. Ukraine
- 13. Israel
- 14. Montenegro
- 15. FYR of Macedonia
- 16. Norway
- 17. Switzerland
- 18. Scotland

NATIONAL TEAMS

UNDER 16 MEN

Head Coach:

Andreas Kapoulas
Team Manager:

Assistant Coach: Alan Keane

Physiotherapist:

Tom Cresswell

Chris Hallam

NAME

CLUB
City of Sheffield
Medway Park Crusaders
Medway Park Crusaders
Union Olimpija, Slovenia
Birmingham A's
NASSA
NASSA
London Pioneers
NASSA
Birmingham A's
Barking Abbey
Manchester Magic

2012 EUROPEAN CHAMPIONSHIP (Division A)

RESULTS			
Preliminary Round	Turkey	Lost	56-81
	Italy	Lost	47-65
	Croatia	Lost	54-78
Classification (13th-	Czech Republic	Won	86-77
16th)	Slovenia	Lost	69-83
	Russia	Lost	57-68
	Czech Republic	Lost	63-67
	Slovenia	Lost	64-66
	Russia	Lost	69-72



19-29 July, Ventspils, Latvia & Vilnius, Lithuania

FINAL STANDINGS

- 1. Turkey 2. France 3. Serbia 4. Italy 5. Germany 6. Poland 7. Spain 8. Croatia
- 9. Greece 10. Latvia
- 11. Lithuania
- 12. Ukraine
- 13. Russia
- 14. Slovenia
- 15. Czech Republic 16. ENGLAND

UNDER 16 WOMEN

Head Coach: **Assistant Coach:** Karen Burton Nick Dawson **Team Manager: Physiotherapist:** Ollie Jerram Krista van Alten NAME CLUB Evelyn Adebavo Haringev Angels

Hanngey Angels
Sevenoaks Suns
USA
City of Sheffield Hatters
Sevenoaks Suns
Hertfordshire Warriors
Manchester Mystics
Haringey Angels
Nottingham Wildcats
Haringey Angels
Haringey Angels
Haringey Angels

2012 EUROPEAN CHAMPIONSHIP (Division A)

RESULTS			
Preliminary Round	Croatia	Lost	42-67
	Czech Republic	Lost	48-65
	France	Lost	40-77
Classification (13th-	Serbia	Lost	39-71
16th)	Turkey	Lost	59-66
	Germany	Lost	42-69
	Serbia	Lost	51-68
	Turkey	Lost	34-64
	Germany	Lost	48-60



12-22 July, Miskolc, Hungary

- **FINAL STANDINGS** 1. Spain
- 2. Italy
- 3. Russia 4. Belgium
- 5. France
- 6. Czech Republic
- 7. Hungary
 8. Slovak Republic
- 9. Croatia 10. Greece 11. Sweden
- 12. Netherlands
- 13. Turkey 14. Serbia
- 15. Germany
- 16. ENGLAND

FIBA 3x3, REGIONAL DEVELOPMENT

2012 U15 Boys Regional Development Tournament Final, London v North West, Nottingham Wildcats Arena

FIBA 3x3 World Championships

England competed in three FIBA 3x3 World Championship Tournaments in 2012 - Senior Men, Senior Women and U18 Women. The Senior tournaments were held in Greece between 23-26 August and the U18 Women played in Spain between 28-30 September.

SENIOR MEN

Roster: Devan Bailey, Omotayo Ogedengbe, Myles Hesson, Jamell Anderson

realli Leader. Mall Newby			
Pool Round	Egypt	Won	18-11
	Romania	Won	16-14
	USA	Lost	9-13
	Turkey	Won	21-10
	Lebanon	Lost	14-16
Last 16	Israel	Lost	17-18

Finished 11th

SENIOR WOMEN

Roster: Cristal Turner, Hannah Shaw, Georgia Jones, Rosalee Mason Team Leader: Matthew Harber

Pool Round	Russia	Lost	8-13
	Spain	Lost	13-15
	Romania	Won	18-8
	Jordan	Won	18-7
	Turkey	Lost	17-18
Last 16	Hungary	Lost	12-15

Finished 14th

U18 WOMEN

Roster: Janice Monakana, Cheridene Green, Jay-Ann Bravo-Harriott, Shequila Joseph Team Leader: Lee Davie

Pool Round	Tunisia	Won	21-0
	Canada	Won	15-13
	Romania	Lost	10-12
	Australia	Lost	14-16
	Andorra	Won	17-6
Last 16	China	Won	16-14
Last 8	Italy	Lost	11-17

Finished 7th

Regional Development Tournaments

The Regional Development Tournaments (RDT) are an established part of the basketball calendar and assist in the talent identification process, expanding the performance pathway for young players.

The six RDTs were claimed by three regions last year with London, East and North West winning two titles each in 2012.

An early step in the Performance Pathway, the RDTs are also an opportunity for coaches to be observed and offered feedback through in-tournament assessment by members of our talent development staff. Six coaches were nominated as 'All England Regional Coaches' and two received the 'Chris Morgan Bursary Annual Basketball Coaching Award' supported by the English Schools Basketball Association.

The 2012 Fox40 All England Regional Coach Award winners were:

- U17 Girls: Dan Seaman (East)
- U17 Boys: Marc Steutel (North East) U15 Girls: Tracie Colbron (South West)
- U15 Boys: Kevin Treagus (South East)
- U13 Girls: Nick Ibberson (North West)
- U13 Boys: Adam Davies (East)

Marc Steutel and Tracie Colbron were the selected recipients of the Chris Morgan Bursary.



UNDER 13 Lilleshall National Sports Centre

Boys - 13/14 October 2012 Girls - 27/28 October 2012

Boys		Girls	
1st	EAST	1st	NORTH WEST
2nd	London	2nd	London
3rd	South East	3rd	East
4th	North West	4th	South East
5th	East Midlands	5th	Yorkshire
6th	Yorkshire	6th	East Midlands
7th	West Midlands	7th	South
8th	South	-	West Midlands
9th	South West	9th	South West
10th	North East	10th	North East

UNDER 15

Boys - 20/21 August 2012, Nottingham Wildcats Arena Girls - 29/30 September 2012, Medway Park, Kent

Boys		Girls	
1st	LONDON	1st	LONDON
2nd	North West	2nd	North West
3rd	South East	3rd	East
4th	Yorkshire	4th	Yorkshire
5th	South	5th	South East
6th	West Midlands	6th	East Midlands
7th	East Midlands	7th	South West
8th	South West	8th	West Midlands
9th	East	9th	South
10th	North East	10th	North East

UNDER 17

Nottingham Wildcats Arena Boys - 8/9 September 2012 Girls - 15/16 September 2012

		0.1	
Boys		Girls	
1st	NORTH WEST	1st	EAST
2nd	London	2nd	North West
3rd	East	3rd	East Midlands
4th	South East	4th	Yorkshire
5th	South	5th	South
6th	East Midlands	6th	South East
7th	North East	7th	London
8th	Yorkshire	8th	West Midlands
9th	West Midlands	9th	South West
10th	South West	10th	North East



Great Britain Senior Men and Senior Women 2012 Olympic Games, London

For the first time since 1948 Great Britain fielded basketball teams at an Olympic Games when the Senior Men and Senior Women received automatic gualification for London 2012.

Although neither team advanced past the group stage of the 2012 Olympic Games, they competed admirably and showed the sporting world how far British basketball has developed in recent years. The Men and Women nearly upset eventual Silver Medallists in their competition during group play. The Men were defeated by Spain 79-78 and the Women lost an overtime game to France 80-77 after Celine Dumerc hit two dramatic three point shots.

SENIOR MEN

Kieron Achara Robert Archibald Eric Boateng Daniel Clark Luol Deng Joel Freeland Kyle Johnson Andrew Lawrence Mike Lenzly Pops Mensah Bonsu Nate Reinking Andrew Sullivan Head coach - Chris Finch Assistant coaches - Nick Nurse, Ron Wuotila

SENIOR WOMEN

Dominique Allen Rose Anderson Kim Butler Stef Collins Temi Fagbenle Chantelle Handy Jo Leedham Julie Page Natalie Stafford Azania Stewart Rachael Vanderwal Jenaya Wade-Fray Head coach - Tom Maher Assistant coaches - Vanessa Ellis, Ken Shields

Great Britain Under 20 Men and Under 20 Women 2012 European Championships

Great Britain's U20 Women spent the 2011 and 2012 European Championships in Division A but after a winless campaign last summer, they were relegated back to Division B. Despite this the Women held their own in 2012, losing by an average of only 14 points per game in Europe's top U20 competition.

The U20 Men started their European Championship in spectacular fashion, winning three straight and their final 4-4 record saw them finish a very respectable sixth place.

UNDER 20 MEN

Onyejebolise Chuku Grant Fiorentinos Alasdair Fraser Joseph Hart Rema Lascelles Joshua Owen-Thomas Lee Reilly Louis Sayers John Stewart Devon van Oostrum Connor Washington Zak Wells Head coach - David Smart Assistant coach - John Campbell

UNDER 20 WOMEN

Vanessa Akra Gemma Bullard Renee Busch I ana Doran Maisie Elston Cheridene Green Olufemi Hamilton Jessica Hurd Rosie Hynes Erin McGarrachan Jennie Rodgers Francesca Whitby Head coach - Frans Griffioen Assistant coach - Matt Johnson

		••••
Russia Brazil Spain Australia China	Lost Lost Lost Lost Won	75-95 62-67 78-79 75-106 90-58



SENIOR WOMEN OLYMPIC RESULTS

Australia	Lost	58-74
Canada	Lost	65-73
Russia	Lost	61-67
France	Lost	77-80
Brazil	Lost	66-78
		an an an an

Basketbal



U20 MEN EUROPEAN CHAMPIONSHIP (DIVISION B) SOFIA, BULGARIA

(511101011 2)		
Portugal	Won	76-64
Croatia	Won	90-78
Denmark	Won	71-60
Belarus	Loss	61-69
Finland	Loss	64-67
Czech Republic	Loss	75-91
Belgium	Won	101-100
Poland	Loss	53-83

Finished 6th out of 18 teams

U20 WOMEN EUROPEAN CHAMPIONSHIP

(DIVISION A)	DEBRECAN,	HUNGARY
Russia	Lost	49-55
Serbia	Lost	59-71
Slovak Republi	c Lost	61-74
Latvia	Lost	56-77

Latvia	LUSI	50-77
Italy	Lost	47-68
Portugal	Lost	39-66
Latvia	Lost	61-72
Italy	Lost	58-69
Portugal	Lost	54-62

Finished 16th out of 16 teams

ENGLAND BASKETBALL ANNUAL REPORT 2012-2013

COMPANY INFORMATION

DIRECTORS

J C Hagen (Chair) T M Donovan J Jones A Muir G Jacca T Lowes A Manek A Ryan R Boomgaardt

SECRETARY

K Mair

COMPANY NO:

01429756 (England and Wales)

REGISTERED OFFICE

Unit 2 1 Arena Court SHEFFIELD S9 2LF

AUDITORS

Hart Shaw LLP Sheffield Business Park Europa Link Sheffield S9 1XU

BUSINESS ADDRESS

Unit 2 1 Arena Court SHEFFIELD S9 2LF

BANKERS

National Westminster Bank Plc 1 Victoria Place Holbeck LEEDS LS11 5AN

CONTENTS

30	DIRECTORS' REPORT
31	INDEPENDENT AUDITORS ⁷ REPORT
32	INCOME AND EXPENDITURE ACCOUNT
33	BALANCE SHEET
34-36	NOTES TO THE FINANCIAL STATEMENTS

English Basketball Association

(A company limited by guarantee)

Directors' Report And Financial Statements for the year ended 31 May 2013

DIRECTORS' REPORT

The directors (Executive Board) present their report and the financial statements for the year ended 31 May 2013.

The income and expenditure account is set out on page 32 and shows the surplus for the year.

Principal activities

The principal activity of the association is to act as the governing body for the sport of basketball in England.

Directors

The following directors have held office since 1 June 2012:

J C Hagen (Chair) (Appointed 6 November 2012) T M Donovan

- K Hibbs (Retired 15 September 2012) J Jones
- R Mitchell (Retired 15 September 2012)

R Moreland (Retired 15 September 2012) P Morton (Retired 15 September 2012)

- A Muir
- G Jacca (Elected 15 September 2012) T Lowes (Elected 15 September 2012)
- A Manak (Appainted 6 November 2012)
- A Manek (Appointed 6 November 2012) A Ryan (Appointed 6 November 2012)

R Boomgaardt (Appointed 6 November 2012)

Auditors

In accordance with the Company's Articles a resolution proposing that Hart Shaw LLP be re-appointed will be put to the Annual General Meeting.

Statement of directors' responsibilities

The directors are responsible for preparing the annual report and the financial statements in accordance with applicable law and regulations.

Company law requires the directors to prepare financial statements for each financial year. Under that law the directors have elected to prepare the financial statements in accordance with United Kingdom Generally Accepted Accounting Practice (United Kingdom Accounting Standards and applicable law). Under company law the directors must not approve the financial statements unless they are satisfied that they give a true and fair view of the state of affairs of the company and of the income and expenditure of the company for that period. In preparing these financial statements, the directors are required to: - select suitable accounting policies and then apply them consistently;

- make judgements and accounting estimates that are reasonable and prudent;

- prepare the financial statements on the going concern basis unless it is inappropriate to presume that the company will continue in business.

The directors are responsible for keeping adequate accounting records that are sufficient to show and explain the company's transactions and disclose with reasonable accuracy at any time the financial position of the company and enable them to ensure that the financial statements comply with the Companies Act 2006. They are also responsible for safeguarding the assets of the company and hence for taking reasonable steps for the prevention and detection of fraud and other irregularities.

Statement of disclosure to auditors

So far as the directors are aware, there is no relevant audit information of which the company's auditors are unaware. Additionally, the directors have taken all the necessary steps that they ought to have taken as directors in order to make themselves aware of all relevant audit information and to establish that the company's auditors are aware of that information.

This report has been prepared in accordance with the special provisions relating to small companies within Part 15 of the Companies Act 2006.

By order of the board

K Mair Secretary 22 July 2013

INDEPENDENT AUDITORS' REPORT TO THE MEMBERS OF ENGLISH BASKETBALL ASSOCIATION

We have audited the financial statements of English Basketball Association for the year ended 31 May 2013 set out on pages 32 to 33. The financial reporting framework that has been applied in their preparation is applicable law and the Financial Reporting Standard for Smaller Entities (effective April 2008) (United Kingdom Generally Accepted Accounting Practice applicable to Smaller Entities).

This report is made solely to the company's members, as a body, in accordance with Chapter 3 of Part 16 of the Companies Act 2006. Our audit work has been undertaken so that we might state to the company's members those matters we are required to state to them in an auditors' report and for no other purpose. To the fullest extent permitted by law, we do not accept or assume responsibility to anyone other than the company and the company's members as a body, for our audit work, for this report, or for the opinions we have formed.

Respective responsibilities of directors and auditors

As explained more fully in the Directors' Responsibilities Statement set out on page 30, the directors are responsible for the preparation of the financial statements and for being satisfied that they give a true and fair view. Our responsibility is to audit and express an opinion on the financial statements in accordance with applicable law and International Standards on Auditing (UK and Ireland). Those standards require us to comply with the Auditing Practices Board's Ethical Standards for Auditors.

Scope of the audit of the financial statements

An audit involves obtaining evidence about the amounts and disclosures in the financial statements sufficient to give reasonable assurance that the financial statements are free from material misstatement, whether caused by fraud or error. This includes an assessment of: whether the accounting policies are appropriate to the company's circumstances and have been consistently applied and adequately disclosed; the reasonableness of significant accounting estimates made by the directors; and the overall presentation of the financial statements. In addition, we read all the financial and non-financial information in the Directors' Report to identify material inconsistencies with the audited financial statements. If we become aware of any apparent material misstatements or inconsistencies we consider the implications for our report.

Opinion on financial statements

In our opinion the financial statements:

- give a true and fair view of the state of the company's affairs as at 31 May 2013 and of its surplus for the year then ended;

- have been properly prepared in accordance with United Kingdom Generally Accepted Accounting Practice applicable to Smaller Entities; and

- have been prepared in accordance with the requirements of the Companies Act 2006.

Opinion on other matter prescribed by the Companies Act 2006

In our opinion the information given in the Directors' Report for the financial year for which the financial statements are prepared is consistent with the financial statements.

Matters on which we are required to report by exception

We have nothing to report in respect of the following matters where the Companies Act 2006 requires us to report to you if, in our opinion:

- adequate accounting records have not been kept, or returns adequate for our audit have not been received from branches not visited by us; or

 the financial statements are not in agreement with the accounting records and returns; or

 certain disclosures of directors' remuneration specified by law are not made; or

- we have not received all the information and explanations we require for our audit; or

- the directors were not entitled to prepare the financial statements in accordance with the small companies regime and take advantage of the small companies' exemption in preparing the directors' report.

Martin Wharin (Senior Statutory Auditor) for and on behalf of Hart Shaw LLP

23 July 2013

HART SHAW LLP

Chartered Accountants Statutory Auditor Sheffield Business Park Europa Link Sheffield S9 1XU



English Basketball Association

Income & Expenditure Account for the year ended 31 May 2013

	Note		2013		2012
		£	£	£	£
Income:					
income.					
Grants		2,440,403		1,938,407	
Membership		178,716		172,371	
National Leagues		351,168		353,030	
Technical Awards		146,877		183,428	
Other Income		190,957		169,740	
Total Income	2		3,308,121		2,816,976
Expenditure:					
Administration		668,176		630,393	
Membership Insurance		59,389		56,437	
Development - Participation		1,318,877		1,349,517	
Development - Facilities		709,375		380,000	
Development - Performance		212,509		204,608	
National Teams		223,681		171,988	
Total Expenditure			3,192,007		2,792,943
				-	
Surplus before Taxation	3		116,114		24,033
Taxation	4		-		-
Retained Surplus for the Year	10		116,114	-	24,033
	-			=	,

English Basketball Association

Balance Sheet as at 31 May 2013

	Note		2013		2012
Fixed Assets:		£	£	£	£
Fixed Assels.					
Tangible Assets	5		15,347		25,369
Current Assets:					
Debtors	6	85,069		189,014	
Cash at Bank and on hand		2,078,562		1,979,516	
		2,163,631		2,168,530	
Creditors: amount falling due within one year	7	(1,245,964)		(1,376,909)	
Net Current Assets			917,667		791,621
Total Assets Less Current Liabilities			933,104		816,990
General Fund (Reserves):					
Retained surplus	10		933,104		816,990
Balance as at 31 May 2013			933,104		816,990

These financial statements have been prepared in accordance with the provisions applicable to companies subject to the small companies regime within Part 15 of the Companies Act 2006 and with the Financial Reporting Standard for Smaller Entities (effective April 2008).

Approved by the Board for issue on 22 July 2013

J C Hagen (Chair)	A Manek
Director	Director

Company Registration No. 01429756

English Basketball Association

Notes to the Financial Statements for the year ended 31 May 2013

1 ACCOUNTING POLICIES

1.1 ACCOUNTING CONVENTION

The financial statements are prepared under the historical cost convention as modified by the revaluation of certain tangible plant and machinery, and in accordance with applicable standards.

The company has taken advantage of the exemptions available in the Companies Act 2006 not to adopt the headings otherwise required by the act, as the special nature of the company's business requires such adaptation.

1.2 INCOME

Income represents amounts receivable for goods and services net of VAT and trade discounts.

Revenue grants are recognised in the period to which they relate except for specific project grants which are only recognised in the period received to the extent that related expenditure has been incurred.

1.3 TANGIBLE FIXED ASSETS AND DEPRECIATION

Tangible fixed assets are stated at cost less depreciation. Depreciation is provided at rates calculated to write off the cost less estimated residual value of each asset over its expected useful life, as follows:

Computer equipment	33% straight line
Fixtures, fittings & equipment	20% straight line
Trophies	Not depreciated

The estimated useful life of trophies exceeds 50 years. No depreciation has been charged on the trophies as the directors consider that any charge and accumulated depreciation would not be material. In accordance with Financial Reporting Standard No.11 an impairment review is performed on the trophies if events or circumstances indicate that the carrying value may not be recoverable.

1.4 LEASING

Rentals payable under operating leases are charged against income on a straight line basis over the lease term.

1.5 PENSIONS

The pension costs charged in the financial statements represent the contributions payable by the company during the year.

1.6 DEFERRED TAXATION

Deferred taxation is provided in full in respect of taxation deferred by timing differences between the treatment of certain items for taxation and accounting purposes. A deferred tax asset is recognised where it is considered more likely than not that there will be sufficient taxable profits against which to offset brought forward tax losses.

1.7 GRANTS

Grants received in respect of capital expenditure are credited to deferred income and recognised in the profit and loss account over the useful economic life of the asset.

1.8 **VAT**

The Association is partially exempt and a special method for calculating re-claimable input VAT has been agreed with H M Revenue & Customs.

2 INCOME

The income of the company for the year has been derived from its principle activity wholly undertaken in the UK.

3	SURPLUS BEFORE TAXATION	2013	2012
		£	£
	Surplus is stated after charging:		
		17 004	10,000
	Depreciation of tangible assets	17,984	18,396
	Auditors' remuneration	6,000	6,000
	Directors' remuneration	7,000	-
	Hire of plant and machinery - operating leases	13,448	17,691
	Hire of other assets - operating leases	34,000	34,000

4 TAXATION

There is no tax provision included in the accounts on the basis of the results this year.

5 TANGIBLE FIXED ASSETS

	Machinery
	£
Cost:	
At 1 June 2012	169,525
Additions	8,052
At 31 May 2013	177,577
Depreciation:	
At 1 June 2012	144,156
Charge for the year	17,984
At 31 May 2013	162,140
Net book value:	
At 31 May 2013	15,437
At 31 May 2012	25,369

The trophies were valued by an external valuer, Peter Russell, at replacement cost as at 31 May 1998. This valuation of £100 has been retained in the accounts. The historic cost of these trophies was £16,441.

Plant &

NOTES TO THE FINANCIAL STATEMENTS

6	DEBTORS	2013	2012
		£	£
	Trade debtors	53,251	73,093
	Other debtors	31,818	115,921
		85,069	189,014
7	CREDITORS (amounts falling due within one year)	2013	2012
	Trade creditors	154,068	81,058
	Taxation and social security	1,112	20,319
	Other creditors	1,090,784	1,275,532
		1,245,964	1,376,909

8 PROVISIONS FOR LIABILITIES

In accordance with the accounting policy no provision for deferred tax assets has been made in respect of accelerated capital allowances, or tax losses as their future crystallisation value is not certain.

The approximate amounts not provided at a tax rate of 20% (2012: 20%) are \pounds 11,300 (2012: \pounds 12,300) and \pounds 290,800 (2012: \pounds 281,000) respectively.

9 PENSION COSTS

The company operates a defined contribution pension scheme. The assets of the scheme are held separately from those of the company in an independently administered fund. The pension cost charge represents contributions payable by the company to the fund and amounted to \pounds 737 (2012: \pounds 787) for the year.

10	STATEMENT OF MOVEMENTS ON GENERAL FUND	2013
		£
	Balance at 1 June 2012	816,990
	Surplus for year	116,114
	Balance at 31 May 2013	933,104

11 FINANCIAL COMMITMENTS

At 31 May 2013 the company was committed to making the following payments under non-cancellable operating leases in the year to 31 May 2014:

	2013	2012
	£	£
Operating leases which expire:		
Within one year	34,557	10,041
Between two and five years	5,677	40,792
	40,234	50,833

12 CONTROL

There is no ultimate controlling party.